July 23, 2019

The Honorable Michael R. Pence President of the Senate United States Senate Washington, DC 20510

Dear Mr. President:

I am pleased to submit the annual report on the activities of the U.S. Economic Development Administration (EDA), U.S. Department of Commerce, for Fiscal Year (FY) 2018, in compliance with Section 603 of the Public Works and Economic Development Act of 1965, as amended (42 U.S.C. § 3213).

The report is designed to be a web-based resource. An interactive map allows readers to quickly retrieve the FY 2018 summary and case studies of investments in any given state or territory. With just one click, communities can see the projects EDA has undertaken with local partners in their region and around the country. I have enclosed a printed copy of the report for your review. To review the online version, please visit https://www.eda.gov/annual-reports/.

Sincerely,

Willow Toes
Wilbur Ross

Enclosure

July 23, 2019

The Honorable Nancy Pelosi Speaker of the House of Representatives Washington, DC 20515

Dear Madam Speaker:

I am pleased to submit the annual report on the activities of the U.S. Economic Development Administration (EDA), U.S. Department of Commerce, for Fiscal Year (FY) 2018, in compliance with Section 603 of the Public Works and Economic Development Act of 1965, as amended (42 U.S.C. § 3213).

The report is designed to be a web-based resource. An interactive map allows readers to quickly retrieve the FY 2018 summary and case studies of investments in any given state or territory. With just one click, communities can see the projects EDA has undertaken with local partners in their region and around the country. I have enclosed a printed copy of the report for your review. To review the online version, please visit https://www.eda.gov/annual-reports/.

Sincerely,

Wilbur Ross

Enclosure



ECONOMIC DEVELOPMENT ADMINISTRATION

Fiscal Year 2018 Annual Report

U.S. DEPARTMENT OF COMMERCE

Statement of the Assistant Secretary for Economic Development

It is a pleasure and honor to report to Congress the accomplishments of the U.S. Department of Commerce, Economic Development Administration (EDA) for Fiscal Year 2018. This fiscal year was marked with significant achievements and successes that can be attributed to the vision of the local communities in which EDA invested.

EDA helps create the conditions for economic growth by supporting locally-devised plans to spur business investment in communities at every step along their development path. From planning to project implementation, EDA facilitates the economic transformation of communities across the country.

EDA facilitates long-term growth strategies for communities and businesses through collaboration, providing a framework for discussion among all stakeholders. Strong collaboration among public and private sector actors helps communities and regions best assess their competitive strengths and design strategies to attract job-creating private investment.

In Fiscal Year 2018, EDA invested approximately \$383.1 million in 662 locally-driven economic development projects nationwide. These investments included approximately \$147.2 million in Public Works and Economic Adjustment Assistance construction projects that communities identified as critical infrastructure enhancements necessary to ensure their long-term competitiveness. Of great importance, these EDA investments incentivized over \$173.1 million in local matching investments. Grantees expect these investments will help create or retain approximately 31,349 jobs and generate close to \$3.5 billion in private investment.

EDA also supported economic development planning that helped communities make informed decisions on the best way to achieve economic growth. In FY 2018, EDA made 332 awards to regions and communities, providing them with close to \$38 million to develop such plans.

EDA also focused on effectively delivering \$587 million that had been appropriated to the agency by Congress to support local plans to recover – and grow back stronger – following major disasters that occurred in 2017. Many projects funded with these supplemental disaster funds began to be awarded in FY 2018 and EDA has continued to award these funds into FY 2019. EDA coordinates regional disaster recovery efforts in partnership with its extensive network of 391 Economic Development Districts, 52 Tribal Partnership Planning organizations, University Centers, institutions of higher education, and other organizations working to assist those in designated impact areas.

EDA supports President Trump's Opportunity Zone incentive, which was created under the 2017 Tax Cuts and Jobs Act. Opportunity Zones help stimulate economic development and job creation by encouraging long-term investments in low-income neighborhoods, an incentive naturally aligned with EDA's mission.

To assist communities that are interested in benefiting from this incentive, EDA adapted our 2018 Notice of Funding Opportunity for Public Works and Economic Adjustment Assistance Programs to ensure entities within qualified Opportunity Zones were eligible for EDA funding.

Further, most recently, EDA added Opportunity Zones as one of our investment priorities, focusing prospective grantees' attention on projects in Opportunity Zones, and making such projects more competitive in EDA's merit-based selection process.

The Opportunity Zone incentives have the potential to directly impact the lives of approximately 31.3 million Americans across Opportunity Zones across all 50 states and the District of Columbia – or roughly 10 percent of the country. An additional 3.7 million people reside in Opportunity Zones in five U.S. territories. Since FY 2018, EDA has invested close to \$30 million in 40 projects in Opportunity Zones.

In addition, EDA leads the Federal Government's efforts to better integrate economic development resources from all sources, including federal, state, local and philanthropic, to achieve better outcomes for communities across America, including those in Opportunity Zones. A more integrated suite of economic development resources from across all federal agencies better facilitates community interaction with the Federal Government and helps communities implement their plans in a more effective way. Increased coordination across funding programs is also expected to result in a higher return on investment for federal resources included in these projects.

EDA is an effective steward of taxpayer dollars:

- o Based on historical averages, every \$1 of EDA infrastructure funding helps to generate about \$15 in private investment.
- o EDA investments are matched, on average, 1-to-1 in local investment.
- o EDA infrastructure projects help to create and retain jobs at a historic average cost of about \$13,500 per job.

EDA is proud of the work it has done to move the economy forward and of the contributions it has made to help improve the Federal Government partnerships with its stakeholders.

Sincerely,

John C. Fleming, M.D.

Assistant Secretary of Commerce for Economic Development

OVERVIEW

EDA'S MISSION

To lead the federal economic development agenda by promoting innovation and competitiveness, preparing American regions for growth and success in the worldwide economy.

The U.S. Economic Development Administration's (EDA) investment policy is designed to establish a foundation for sustainable job growth and the building of durable regional economies throughout the United States. This foundation builds upon two key economic drivers - innovation and regional collaboration. Innovation is key to global competitiveness, new and better jobs, a resilient economy, and the attainment of national economic goals. Regional collaboration is essential for economic recovery and prosperity because communities that work together as a region to leverage resources and use their combined strengths to overcome weaknesses will fare better in a global economy than those that do not. EDA encourages its partners around the country to develop new ideas and creative approaches to address rapidly evolving economic conditions.

EDA'S ROLE

As the only federal government agency focused exclusively on economic development, EDA facilitates regional economic development efforts in underserved communities across the nation.

Guided by the basic principle that sustainable economic development should be locally-driven, EDA works directly with communities and regions to help them build the capacity for economic development based on local business conditions and needs. EDA's grant investments in planning, technical assistance, and infrastructure construction are designed to leverage existing regional assets to support the implementation of economic development strategies that make it easier for businesses to start and grow.

EDA's flexible programs and structure enable nimble operations and allow for innovation and responsiveness to changing economic needs and conditions faced by local and state government partners. Grants made under these programs are designed to leverage existing regional assets to support the implementation of economic development strategies that promote new ideas and creative approaches to advance economic prosperity in distressed communities.

EDA provides economic development financial assistance to communities so they can encourage innovation and entrepreneurship in a way that works best for them. Through its network of regionally-based staff and portfolio of flexible grant tools, EDA helps communities experiencing economic distress take control of their future and position themselves for economic prosperity and resiliency.

In Fiscal Year 2018, EDA also focused on working with disaster-impacted communities to begin to effectively deliver \$587 million that was appropriated to the agency by Congress to support

local plans to recover – and grow back stronger – following major disasters that occurred in 2017.

EDA coordinates regional disaster recovery efforts in partnership with its extensive network of 391 Economic Development Districts, 52 Tribal Partnership Planning organizations, University Centers, institutions of higher education, and other organizations working to assist those in designated impact areas.

Recently, EDA adapted its <u>2018 Notice of Funding Opportunity for Public Works and Economic Adjustment Assistance Programs</u> to ensure entities within qualified Opportunity Zones were eligible for EDA funding. Created under the 2017 Tax Cuts and Jobs Act, Opportunity Zones will help stimulate economic development and job creation by incentivizing long-term investments in low-income neighborhoods.

NOTES

- The data presented in this report represent the official grant data for awards (organized by applicant State) made by EDA in FY 2018. EDA has verified the data through a reconciliation process, conducted annually, between EDA's grant management systems and the Department of Commerce's accounting system. As such, any previously provided information regarding EDA awards made in FY 2018 should be viewed as a snapshot of the data available at the time of the data request and are subject to any changes, corrections, or updates as reflected within this report. This includes, but is not limited to, revisions to the number, dollar amount, program classification and estimated impacts of specific grant awards.
- Projects described within individual state entries are provided as illustrative examples. No project preference should be inferred from these examples. EDA uses this report to demonstrate the breadth and diversity of EDA programs and the projects that it funds.

| Alabama | | | |
|--------------------|-------------|--------------|--|
| Program | # of grants | Sum of | |
| Category | per state | EDA \$ | |
| Disaster Relief | 2 | \$3,070,848 | |
| Planning | 5 | \$1,050,000 | |
| Public Works | 4 | \$6,794,557 | |
| Technical | | | |
| Assistance | 1 | \$118,000 | |
| Grand Total | 12 | \$11,033,405 | |



Founded in 1966, Wallace State Community College in Cullman County, Alabama, is the third largest community college in the state with approximately 6,000 students. The college offers a variety of associate's degrees in academic, health and technical programs.

Among its more successful technical offerings is the college's welding program, which places 100 percent of its students in permanent welding positions, many before they even graduate. Currently, the welding program is operating beyond its capacity with some classes being held outdoors to accommodate its growing enrollment. In addition, the region suffers from a lack of incubator space as well as outmigration from young entrepreneurial adults.

In FY 2018, EDA awarded \$2 million in Public Works funds to help the college construct the Technical Education Center for Welding Technology and Entrepreneurship. The welding program will now be able to increase enrollment from 75 to 125 students and add a Computer Numerical Control and robotic automation training lab. In addition, the Center will have the capacity to serve up to 22 entrepreneurs while targeting high-growth businesses such as inventors, technology start-ups and small manufacturing companies. Sixty-eight new jobs are expected to be created as a result of this investment.

| Alaska | | | |
|----------------------|-------------|-------------|--|
| Program | # of grants | Sum of | |
| Category | per state | EDA \$ | |
| Economic Adjustment | | | |
| Assistance | 2 | \$511,220 | |
| Planning | 11 | \$1,885,000 | |
| Public Works | 2 | \$2,362,571 | |
| Technical Assistance | 1 | \$150,000 | |
| Grand Total | 16 | \$4,908,791 | |



Southeast Alaska has a land area of 35,138 square miles, comprised of seven boroughs and two census tracts. Currently, the population is 72,876 and there is a wide variety of industries including transportation, tourism, timber, maritime, energy, seafood, and ancillary support industries and businesses that constitute the region's economy. In recent years, Alaska has been in a recession, due to the worldwide decline of the price of oil.

In order to assist regions in developing plans to address the unique economic challenges they face, EDA regularly provides Partnership Planning funding to support the development of Comprehensive Economic Development Strategies (CEDS). In FY 2018, EDA awarded \$210,000 to the Southeast Conference to support CEDS planning and implementation efforts for Southeast Alaska.

The Southeast Alaska CEDS brought together local governments, businesses and industry, and higher education institutions to create strategies to help the region to weather the states' recession. The strategies focus on creative approaches to advance regional community and economic development and improved quality of life. The CEDS won the Southeast Conference national recognition from the National Association of Development Organizations (NADO), which awarded the Southeast Conference an Innovation Award in 2018. Based on surveys conducted by the Southeast Conference, 135 new businesses have been started in the following CEDS priority areas: energy – 1, shipbuilding – 14, seafood – 20, tourism industry – 67 and timber – 33, and \$82.3 million in private sector investment has been generated.

| Arizona | | | |
|----------------------|-------------|-------------|--|
| Program | # of grants | Sum of | |
| Category | per state | EDA \$ | |
| Assistance to Coal | | | |
| Communities | 1 | \$339,572 | |
| Planning | 6 | \$710,000 | |
| Public Works | 2 | \$1,058,666 | |
| Technical Assistance | 1 | \$100,804 | |
| Grand Total | 10 | \$2,209,042 | |



The Chinle Chapter of the Navajo Nation is located in a remote area of the Navajo reservation in northeastern Arizona. The region suffers from very low per capita income and chronic high unemployment. Due to its remote location, there are few employment opportunities for residents. Existing tribal revenues will be severely impacted by the impending closure of the Navajo Generating Station in December 2019, and subsequent closure of coal mines on the reservation.

The Chinle Chapter is seeking to diversify its regional economy and create employment opportunities by taking advantage of its unique location at the entrance to Canyon de Chelly, a national monument administered by the National Park Service. In FY 2018, EDA awarded \$250,000 in Public Works funds to the Chinle Chapter to design and engineer a Vendor's Village which will provide tourist facilities, commercial services, guide services, and related amenities.

Vendor's Village will serve as a major attraction at the entrance to Canyon de Chelly and will increase revenues at existing and new tribal tourist facilities. It will provide tourist amenities that are currently lacking and increase employment opportunities for tribal members while enhancing the regional economy.

| Arkansas | | | |
|--------------------|-------------|-------------|--|
| Program | # of grants | Sum of | |
| Category | per state | EDA \$ | |
| Disaster Relief | 1 | \$592,357 | |
| Public Works | 4 | \$3,329,964 | |
| Technical | | | |
| Assistance | 3 | \$327,800 | |
| Grand Total | 8 | \$4,250,121 | |



The development of a robust entrepreneurial environment is important to the success of Stone County, Arkansas. There are limited light manufacturing facilities located in the Stone County Industrial Park. They include Stone County Ironworks, Advanced Integrated Technologies, and Fiber Energy Products. Located across the highway from the industrial park is EZ Trac Trailers, a manufacturer of aluminum boat trailers since 2009. The company sells trailers to Excel Boat Company as well as to marinas and other boat companies.

In FY 2018, EDA awarded \$1 million in Public Works funds to Stone County for the construction of a county-owned manufacturing building to be leased to the Excel Boat Company to help it become more efficient and expand to meet current demand.

Due to competitive salaries and benefits, Excel Boats serves as an important regional employer with employees from several local counties.

The company has committed to 50 new full-time year-round jobs and is providing \$650,000 in private investment. The Excel Boat Company also purchases many of its supplies locally, boosting other businesses in the area. This new building and subsequent company expansion will provide a significant boost to the local economy in Stone County.

| California | | | |
|--------------------|-------------|--------------|--|
| Program | # of grants | Sum of | |
| Category | per state | EDA\$ | |
| Disaster Relief | 1 | \$200,000 | |
| Economic | | | |
| Adjustment | | | |
| Assistance | 6 | \$5,630,037 | |
| Planning | 10 | \$782,165 | |
| Public Works | 6 | \$17,810,338 | |
| Technical | | | |
| Assistance | 3 | \$252,706 | |
| Trade Adjustment | | | |
| Assistance | 1 | \$1,373,911 | |
| Grand Total | 27 | \$26,049,157 | |



Los Angeles County, California, is a prime area for the development and advancement of the bioscience industry. The county lacks the commercial bioscience lab space necessary for bioscience start-ups to flourish, however; local companies continue to seek lab space and facilities to train workers in regenerative technology. In addition, between July 2017 and January 2018, the county had Worker Adjustment and Retraining Notification Act (WARN) notices filed for over 10,000 area layoffs. Local companies struggle to create higher-skill, higher-wage jobs that will help those recently laid off and that will create a strong, sustainable economic base for the county.

In FY 2018, EDA awarded \$2,030,000 in Economic Adjustment Assistance funds to Cedars-Sinai for the purchase of equipment to support the Cedars-Sinai Biomanufacturing Center (CBC). This investment will enable Cedars-Sinai to equip two bio-tech labs in the CBC to: 1) serve academic, clinical, and commercial researchers to develop and scale the manufacture of clinical grade induced Pluripotent Stem Cell (iPSC) products in compliance with current Good Manufacturing Practices regulations suitable for investigational use in humans, and 2) provide space and facilities to train up to five individuals per week in iPSC regenerative technology, for which Cedars-Sinai has developed a proprietary process.

The overall project will leverage approximately \$47 million in private investments* to facilitate the development, construction, and operation of the CBC and create a minimum of 444 new jobs. These jobs will be well-paying and high-skill in three specific technology platforms: 1) novel therapeutics and diagnostics; 2) bioengineering solutions for treating disease and other medical conditions; and 3) innovations in health care delivery.

The Cedars-Sinai Biomanufacturing Center labs will not only invigorate the economy on the west side of Los Angeles County and, more regionally, Southern California, but it will also catalyze the continued development of medical/science research, potentially leading to innovative treatments and, possibly, game-changing treatments for cancer, neurodegenerative diseases, eye diseases, and other chronic and acute medical conditions.

| Colorado | | |
|---------------------|-------------|-------------|
| Program | # of grants | Sum of |
| Category | per state | EDA \$ |
| Assistance to Coal | | |
| Communities | 1 | \$844,941 |
| Economic Adjustment | | |
| Assistance | 1 | \$51,300 |
| Planning | 7 | \$471,000 |
| Trade Adjustment | | |
| Assistance | 1 | \$1,483,059 |
| Grand Total | 10 | \$2,850,300 |



Just over an hour away from the high-end resort towns of Telluride and Gateway sits what is known locally as the "West End." The towns that comprise the West End offer beautiful landscapes, slickrock canyonlands, broad fertile valleys, and snow-capped mountains like its more affluent neighbors, but do not enjoy the same prosperity. Mining and extraction have been central to the economy of these communities and current changes in those industries have created an economic crisis for West End communities. Further, the Nucla Tri-State Power Generation facility is set to close in 2022 and the New Horizons Coal Mine has shuttered, claiming hundreds of regional jobs.

Regional leaders recognize that the survival of these communities is dependent on fostering economic activity, diversifying the local economy, and creating and growing opportunities for family-supporting jobs. In FY 2018, EDA awarded \$844,941 in Assistance to Coal Communities (ACC) funds to the Telluride Foundation and West End Economic Development Corporation to launch the Advance West End program, an aggressive diversification strategy for the region.

Advance West End will focus on starting, growing, and retaining businesses, kick starting tourism and place making, creating an agricultural makerspace for food production, and workforce development. The project is expected to create or retain 23 jobs and spur \$637,000 in private investment.

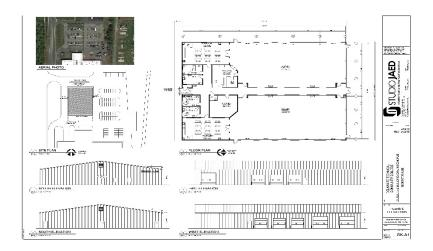
| Connecticut | | |
|--------------------|-------------|-----------|
| Program | # of grants | Sum of |
| Category | per state | EDA \$ |
| Planning | 3 | \$160,000 |
| Technical | | |
| Assistance | 1 | \$116,667 |
| Grand Total | 4 | \$276,667 |

Connecticut faces economic difficulties, from the consolidation and relocation of major regional employers, an aging workforce, and the outmigration of college graduates. Increased demand in the aerospace and shipbuilding industries has the potential to improve the economic climate in the state, but major challenges exist. For example, the three top challenges identified by aerospace industry leaders in the U.S., are a shortage of skilled workers, lack of innovation in their supply chain, and pressures due to globalization.

In FY 2018, EDA awarded \$116,667 in Technical Assistance funds to the University of Connecticut for the development of the Connecticut Manufacturing Simulation Center (CMSC). CMSC will be located in a region with a strong commitment to sustaining the advanced manufacturing ecosystem to promote economic growth and synergies for the next generation by providing specialized training in modeling and simulation for manufacturing to over 850 participants.

The project will increase the capabilities of small and medium-sized enterprises (SMEs) in computational modeling and simulation technologies as a means to cultivate innovation, develop a high-skilled workforce, and expand regional businesses. Intense global competition has accelerated the pace of innovation and created new demands on SMEs, which often have limited or no research and development resources to manufacture improved products under compressed production cycles. CMSC recognizes that computational design, modeling and simulation using high-performance computing (HPC) can lower the cost of new product design and development, and enhance product testing and validation processes for virtually all manufacturing companies. CMSC will provide SMEs a shared technical assistance resource for computer-based design, development, testing, and validation that is capable of supporting new product development and innovation and improving SME competitiveness in the global economy. In addition, CMSC workforce development training initiatives will enable SME workforce to attain a higher level of technical literacy in computer-aided design and simulation to promote long-term innovation and business development within SMEs and the Original Equipment Manufacturers (OEMs) they supply. The CMSC will leverage the resources of the University in HPC, computer modeling and simulation, and business practices for the benefit of regional SMEs to address the shortage of trained workers, the need for manufacturing innovation, and the high operating cost for manufacturers in the state

| | Delaware | |
|--------------------|-------------|-------------|
| Program | # of grants | Sum of |
| Category | per state | EDA \$ |
| Public Works | 1 | \$1,975,800 |
| Technical | | |
| Assistance | 1 | \$116,667 |
| Grand Total | 2 | \$2,092,467 |



Delaware Technical and Community College (DTCC) is the only institution in the region that provides advanced technical training for workforce development in skilled trades. As of April 2018, multiple industries that rely on automotive technicians and diesel mechanics including agriculture, fisheries, and the consumer services industry like car dealerships and other automotive service providers, were experiencing unemployment higher than the national average. DTCC sought methods to produce most or all of the skilled workers in many of these sectors by doubling the number of automotive technical training programs and establishing the first and only diesel mechanic training program.

In FY 2018, EDA awarded \$1,975,800 in Public Works funds to DTCC for the construction of the Automotive Center of Excellence (ACOE), an automotive and diesel mechanic training facility. The new facility will allow the college to provide certification in this specialized automotive field to address the critical need for diesel mechanics in the area.

With this investment, DTCC has committed to create 43 new jobs as well as retain 44 jobs with an estimated private investment of \$1.5 million. In addition, the ACOE created new opportunities for diesel and automotive-related businesses in the region, which will create more high-skilled jobs. Businesses in the region have shown their support for the project through financial and job commitments.

| District of Columbia | | | |
|-------------------------|-------------|-------------|--|
| Program | # of grants | Sum of | |
| Category | per state | EDA \$ | |
| Disaster Relief | 1 | \$100,000 | |
| Economic Adjustment | | | |
| Assistance | 1 | \$600,000 | |
| Research and Evaluation | 1 | \$1,098,990 | |
| Technical Assistance | 4 | \$898,540 | |
| Grand Total | 7 | \$2,697,530 | |



The District of Columbia is home to many national organizations that contribute to economic success in areas across the country, including the Urban Institute (Urban). Celebrating a 50-year legacy of impact, Urban has been an independent, authoritative source of evidence and data analysis to ensure that important decisions are rooted in reliable information. Urban serves a wide variety of stakeholders including national programs, state and local governments, nonprofit organizations, foundations, philanthropists, journalists, and communities.

Urban is conducting a large-scale program evaluation of EDA's impact using data from 1997-2017. In FY 2018, EDA entered a 2-year, \$1,098,990 Research and Evaluation cooperative agreement award with Urban in which EDA is providing data and input into Urban's models for evaluating the success of EDA's past projects, with the goal of communicating those project successes to EDA stakeholders and to better understand the pathways which enable the success of EDA's investments. Urban will improve and expand analysis of the impact of EDA's investments by building on the existing body of work produced by EDA-funded Grant Thornton and Rutgers University analyses, as well as SRI's (Stanford Research Institute International) assessment of the link between EDA's non-infrastructure programs and capacity building outcomes associated with long-term economic growth.

The results of this research will be accessible to both technical and non-technical readers, with the goal of better informing the economic development community at large. This project also includes the development of data visualizations and immersive narratives around EDA projects and their transformative and catalytic nature. Urban will be creating a new website to highlight EDA's work and the results from the research completed under this award. The focus of this new site is to make research findings and EDA materials available to economic development stakeholders and practitioners for the purposes of improving outcomes at local levels and for the benefit of future EDA applicants.

| Florida | | |
|----------------------|-------------|--------------|
| Program | # of grants | Sum of |
| Category | per state | EDA \$ |
| Disaster Relief | 6 | \$32,719,345 |
| Economic Adjustment | | |
| Assistance | 9 | \$1,896,304 |
| Planning | 3 | \$630,000 |
| Public Works | 1 | \$1,000,000 |
| Technical Assistance | 2 | \$236,000 |
| Grand Total | 21 | \$36,481,649 |



After a decade in operation, the Eagle Flight Research Center in Daytona Beach, Florida, Embry-Riddle Aeronautical University's aerospace research and development facility, was running out of physical space, limiting the research and development capabilities of the center. The University sought to construct a new research center/hangar to add capacity and respond effectively to industry demand by proving a state-of-the-art facility that would enable the Eagle Flight Research Center to conduct the latest in aviation research, testing, and engineering technology.

In FY 2018, EDA awarded \$1 million in Public Works funds to the University, with assistance from the East Central Florida Regional Planning Council, to build a 20,000 square foot research facility with flexible lease space for industry at the Embry-Riddle Research Park with direct access to Daytona Beach International Airport.

With this investment, three high-tech aviation and engineering firms have committed to create a combined total of 387 new jobs and provide \$1.64 million in private sector investment. Additionally, this project will enhance innovation in the region's aviation and aerospace industry clusters by supporting the development of Unmanned Aerial Vehicles (UAVs) and hybrid electrified-propulsion research.

| Georgia | | | |
|----------------------|-------------|-------------|--|
| Program | # of grants | Sum of | |
| Category | per state | EDA \$ | |
| Disaster Relief | 3 | \$3,710,104 | |
| Economic Adjustment | | | |
| Assistance | 1 | \$750,000 | |
| Planning | 1 | \$210,000 | |
| Public Works | 3 | \$3,091,796 | |
| Technical Assistance | 2 | \$238,000 | |
| Trade Adjustment | | | |
| Assistance | 1 | \$1,243,456 | |
| Grand Total | 11 | \$9,243,356 | |



The Pittsburgh neighborhood of Atlanta is named after the western Pennsylvania steel city due to its industrial roots. Long suffering from disinvestment, poverty, and high unemployment, Pittsburgh was also a victim of the housing crisis in 2008 with exceptionally high vacancy rates and declining home values. To help address these challenges and bring more jobs to the region, community leaders have long sought an economic development solution for Pittsburgh's vacant 31-acre, former trucking facility known as 352 University Avenue.

In FY 2018, EDA awarded \$1,550,104 in Disaster Relief funds to UA Associates I LLC, the Annie E. Casey Foundation, Columbia Core Partners and the city of Atlanta to support site improvements as well as its Opportunity Zone designation.

The Pittsburgh community is transforming 352 University Avenue into Pittsburgh Yards, a mixed-use development that will support small businesses, the trades, artisans and light manufacturing. The first phase of the project will attract over \$20 million in private investment and will be completed at the end of 2019.

| Hawaii | | | |
|----------------------|-------------|-----------|--|
| Program | # of grants | Sum of | |
| Category | per state | EDA \$ | |
| Economic Adjustment | | | |
| Assistance | 2 | \$376,100 | |
| Planning | 1 | \$85,000 | |
| Technical Assistance | 1 | \$125,000 | |
| Grand Total | 4 | \$586,100 | |



In recent years, Maui County has experienced severe job losses, particularly following the closure of the last sugar plantation in Hawaii, which led to an estimated loss of 675 jobs. To address the needs of displaced agricultural workers, the University of Hawaii Systems, Honolulu, Hawaii sought assistance with promoting and supporting entrepreneurship and export development through the creation of a packaging and marketing center at the University.

In FY 2018, EDA awarded \$210,000 in Economic Adjustment Assistance funds to the University for the purchase of equipment for the Maui Food Innovation Center at the University of Hawaii's Maui campus. The facility is a product development and manufacturing site for agribusiness and food entrepreneurs. The innovation project helps to bolster a food production-to-consumption value chain and support food-business entrepreneurship and innovation throughout the region.

EDA's funding is significantly leveraged by over \$7 million in other funding contributing to the development of the Center and is estimated to contribute directly to 32 of the over 270 new jobs anticipated to be created as a result of this public initiative.

| Idaho | | |
|----------------------|-------------|-------------|
| Program | # of grants | Sum of |
| Category | per state | EDA \$ |
| Economic Adjustment | | |
| Assistance | 3 | \$2,233,344 |
| Planning | 8 | \$925,000 |
| Public Works | 2 | \$2,236,200 |
| Technical Assistance | 1 | \$125,000 |
| Grand Total | 14 | \$5,519,544 |

Idaho Rural Water Association (IRWA) trains workers throughout the state to operate municipal and industrial water and wastewater systems. However, the organization lacked the capacity and tools to provide best practices in hands-on, real-world experiences for new workers entering the industry or for the recertification coursework needed for current operators to keep their licenses. Skilled operators are hired by private businesses, such as food manufacturers, as well as private and public utilities, and are critical to local Idaho economies. Skilled system operators are also important for disaster mitigation and response, which was sorely needed when floods ravaged much of Idaho in 2017. In addition, many of Idaho's water and wastewater system operators are expected to retire in the coming years, and there are not enough skilled operators to replace them.

In FY 2018, EDA awarded \$1,447,200 in Public Works funds to the IRWA to help build a workforce training center. The facility will provide real-world experience for operators to do their job effectively, as well as increase the training capacity to meet current and future demand. The center will also allow IRWA to begin an apprenticeship program, developed in cooperation with the Idaho Workforce Development Council.

Based on their track record, increased training capacity, and projected openings, IRWA expects the facility to create 50 jobs, retain 500 jobs, and leverage \$450,000 in private investment. The operators that graduate will assist the growth of manufacturing, research, and other businesses. The facility will also bolster disaster mitigation and response throughout Idaho; by training operators on how to protect water and wastewater facilities during major flooding events.

| Illinois | | | |
|----------------------|-------------|--------------|--|
| Program | # of grants | Sum of | |
| Category | per state | EDA \$ | |
| Economic Adjustment | | | |
| Assistance | 3 | \$3,511,342 | |
| Planning | 11 | \$1,320,774 | |
| Public Works | 5 | \$7,942,183 | |
| Technical Assistance | 2 | \$108,000 | |
| Trade Adjustment | | | |
| Assistance | 1 | \$1,090,998 | |
| Grand Total | 22 | \$13,973,297 | |



America's Central Port District in Granite City, Illinois currently operates a full-service, inland river port with an annual throughput in excess of 2.5 million tons and a 1,200-acre intermodal industrial park. America's Central Port is one of the largest multi-modal facilities along the Mississippi River. Because of the past success of the Port, there is currently a critical lack of development space, buildings, and infrastructure for potential tenants.

In FY 2018, EDA awarded \$2,272,895 in Economic Adjustment Assistance funds to aid the Port's ongoing redevelopment efforts and increase its economic impact in the region. Two corporations, ZeCoat Corporation and SCF Lewis & Clark Marine, indicated they would retain 32 jobs, create an estimated 16 new jobs, and make private investments totaling \$1.25 million over the next 5 years as a result of this investment.

An economic impact report by the Southern Illinois University Edwardsville School of Business' Office of Regional Economic Analysis using the IMPLAN model estimates that the EDA investment will result in an ongoing, annual economic impact of \$16 million, create and retain 124 jobs with labor income of \$6 million annually, and generate over \$550,000 in state and local taxes each year.

| | Indiana | |
|--------------------|-------------|-------------|
| Program | # of grants | Sum of |
| Category | per state | EDA \$ |
| Planning | 2 | \$954,393 |
| Technical | | |
| Assistance | 2 | \$210,000 |
| Grand Total | 4 | \$1,164,393 |

The Purdue Center for Regional Development (PCRD) and Ball State University's (BSU) Indiana Communities Institute serve as an EDA University Center for the state of Indiana. Their joint partnership concentrates on five areas of capacity building support to the state: (1) build and sustain vibrant local and regional collaborations; (2) expand the suite of innovative data tools for advancing local and regional planning; (3) strengthen the connection of entrepreneurs and small businesses to their region's innovation clusters; (4) enhance global market opportunities for second stage manufacturing firms embedded in distressed areas of the state; and (5) explore the talent needs of regional innovation clusters and enhance the talent pipeline of Indiana Association of Regional Council (IARC) member organizations. Collectively, these five focus areas will position the joint University Center to offer a cohesive set of programs to key stakeholders in Indiana.

In FY 2018, EDA awarded \$160,000 in Technical Assistance funds to PCRD and BSU. The funds supported the University Center in providing technical assistance, conducting applied research, and building capacity. This project, aptly titled Harnessing the Economic Assets of Indiana Regions and Communities: Strengthening Information, Collaboration, and Innovation, brings together two universities to provide on-going support to Economic Development District organizations, economic development professionals, and other community stakeholders.

Under this award, PCRD and BSU undertook an exhaustive review of zip codes to provide detailed analysis and information about poverty in the North Central Region (Midwest), including the state of Indiana. By homogenizing zip code information over decades, they created a tool for researchers to use with new initiatives, such as Opportunity Zones.

| Iowa | | |
|----------------------|-------------|-------------|
| Program | # of grants | Sum of |
| Category | per state | EDA \$ |
| Disaster Relief | 1 | \$3,000,000 |
| Economic Adjustment | | |
| Assistance | 1 | \$100,000 |
| Planning | 17 | \$1,225,000 |
| Public Works | 1 | \$1,743,558 |
| Technical Assistance | 2 | \$269,000 |
| Grand Total | 22 | \$6,337,558 |



Ames, Iowa is a small community that is home to rapidly growing Iowa State University (ISU) with leading agriculture, design, engineering and veterinary medicine colleges. ISU houses the Ames Laboratory on the ISU Campus which is a United States Department of Energy national laboratory. While half of the city's population is made up of ISU students, a low regional unemployment rate makes it difficult for companies to hire a qualified workforce and the per capita income lags behind the national average.

In an effort to create more opportunties for companies struggling with workforce issues, ISU Research Park is transferring its model of incubating startups to a new model of incubating talent. In FY 2018, EDA awarded \$1,743,558 in Public Works funds to ISU for expansion of the Park to allow a major U.S. manufacturer to locate a \$10 million test lab facility in the Park as well as open the Park for up to 12 new companies over the next decade.

This project addresses the local and regional need to recruit highly-skilled employees to the region and retain home-grown engineering and technical talent by providing high-quality jobs near the University. This investment will create an estimated 450 highly-skilled jobs for students graduating from the University and working at the various companies housed in the ISU Research Park.

| | Kansas | |
|--------------------|-------------|-------------|
| Program | # of grants | Sum of |
| Category | per state | EDA \$ |
| Planning | 7 | \$445,000 |
| Public Works | 2 | \$1,588,609 |
| Technical | | |
| Assistance | 3 | \$342,500 |
| Grand Total | 12 | \$2,376,109 |



Emporia is a strategically located community in East-Central Kansas. Its proximity to major interstates and rail has made it a regional employer and home to a diversified value-added agricultural manufacturing base with major brands operating from the city. Over the past decade, Emporia has suffered periodic job loss from the manufacturing sector, but it has maintained or grown in other industries. Even so, the per capita income remains below the U.S. average.

In FY 2018, EDA awarded \$1,341,000 in Public Works funds to the City of Emporia to create more job growth and business expansion by building a new one-million-gallon water tower at a local industrial park. The new water tower will allow for three additional lots in the park to be developed, bringing new jobs and industry to this region.

In addition, one local manufacturer has committed to expanding, creating 100 jobs and spurring an expected \$38 million in private investment.

| Kentucky | | |
|----------------------|-------------|--------------|
| Program | # of grants | Sum of |
| Category | per state | EDA \$ |
| Assistance to Coal | | |
| Communities | 8 | \$8,361,995 |
| Economic Adjustment | | |
| Assistance | 1 | \$330,790 |
| Planning | 1 | \$1,050,000 |
| Public Works | 2 | \$1,485,000 |
| Technical Assistance | 1 | \$118,000 |
| Grand Total | 13 | \$11,345,785 |

Carroll County lies on the Ohio River in the northern part of Kentucky. It is the primary industrial area for the region. The county is above the national average for unemployment, but below the national average for per capita income. The community also suffered storm damage from a FEMA declared disaster and is eligible for federal disaster assistance.

In FY 2018, EDA awarded \$820,000 in Public Works funds to the City of Carrollton, the County Seat of Carroll County, to improve wastewater lines and build four new pumping stations. The improvements will not only accommodate the existing growth occurring in the area and allow for future growth within the heavy industrial area, but it will also support the expansions of a steel processing plant and steel manufacturer.

The grantee anticipates that 121 new jobs will be created from four beneficiaries and \$286 million will be generated in private investment.

| Louisiana | | |
|----------------------|-------------|-------------|
| Program | # of grants | Sum of |
| Category | per state | EDA \$ |
| Disaster Relief | 2 | \$318,000 |
| Economic Adjustment | | |
| Assistance | 2 | \$759,000 |
| Planning | 1 | \$87,500 |
| Public Works | 3 | \$2,800,000 |
| Technical Assistance | 2 | \$225,700 |
| Grand Total | 10 | \$4,190,200 |



The Louisiana State University (LSU) Innovation Park of Baton Rouge is currently home to 44 companies, a student and small business incubator, and over 250 employees. However, as companies have grown, they have had to move from the Innovation Park because there is insufficient space for expansion. In December 2017, the park lost a company with over 70 employees due to the lack of available space and lack of infrastructure along the main thoroughfare.

In FY 2018, EDA awarded \$1.1 million in Public Works funds to LSU to provide "front door" access to the Innovation Park, opening up 150 acres of land to future development. Access to this expanded portion of the Park will allow the development of facilities that could accommodate up to 42 new companies. Additionally, the National Guard will use this road to access their training and disaster recovery center, which will enhance disaster resiliency and mobility for the future.

According to the grantee, this investment is estimated to create 2,100 jobs and spur \$80 million in private investment.

| Maine | | | |
|----------------------|-------------|-------------|--|
| Program | # of grants | Sum of | |
| Category | per state | EDA \$ | |
| Disaster Relief | 1 | \$5,348,810 | |
| Economic | | | |
| Adjustment | | | |
| Assistance | 1 | \$195,000 | |
| Planning | 9 | \$559,500 | |
| Public Works | 3 | \$3,375,000 | |
| Technical Assistance | 2 | \$177,667 | |
| Grand Total | 16 | \$9,655,977 | |



The City of Rockland, Maine's commercial fish pier supports the operations of Rockland-based commercial fishermen, primarily in lobstering, with the fifth largest annual catch by value. The pier also supports the fishing operations of its offshore islands including Vinalhaven which is Maine's second largest lobstering port by catch value. The commercial fishing and lobstering industry is critical to the state and region, both directly in catch and support services sales, and indirectly in tourism and hospitality.

All of these fishing operations depend upon the pier for purchasing and loading bait and fuel, and for offloading and selling their catch. The pier, however, has deteriorated to the point that it has safety and operational deficiencies.

In FY 2018, EDA awarded \$830,000 in Public Works funds to the City for the renovation of the Rockland commercial fish pier by resurfacing the pavement, repairing sinkholes, replacing fender piles and supports, camels and water logs, wood cribbing, upgrading the electrical system and dredging approximately 10,000 cubic yards of adjacent bottom material. Once completed, this investment is anticipated to help retain 86 jobs.

| Maryland | | |
|--------------------|-------------|-------------|
| Program | # of grants | Sum of |
| Category | per state | EDA \$ |
| Planning | 3 | \$210,000 |
| Public Works | 1 | \$2,282,750 |
| Technical | | |
| Assistance | 1 | \$116,667 |
| Grand Total | 5 | \$2,609,417 |



The Town of Easton and Talbot County, Maryland as well as the Mid-Shore Regional Council Economic Development District, are determined to retain key manufacturing employers who are experiencing growth and offering high paying jobs. The mid-shore regional area experienced a decline in large manufacturing facilities over the past 10 to 15 years. Since late 2007, the region has experienced the closure of three manufacturing plants with an aggregate loss of nearly 600 jobs. To help cope with this job loss, the regional economy has depended on agriculture and tourism.

In FY 2018, EDA awarded \$2,282,750 in Public Works funds to the Town of Easton for the construction of a business park that can be used to support business expansion and incentivize future manufacturing and technology job development. The Mistletoe Hall Commerce-Business Park will also provide additional airport-related business sites for the adjacent Easton Airport, a full-service general aviation airport. It is estimated that this investment will add 55 new jobs, retain 137 jobs, and leverage \$4.5 million in private investment.

| Massachusetts | | | |
|--------------------------------|-------------|-------------|--|
| Program | # of grants | Sum of | |
| Category | per state | EDA \$ | |
| Assistance to Coal Communities | 1 | \$330,566 | |
| Economic Adjustment Assistance | 1 | \$600,000 | |
| Planning | 8 | \$560,000 | |
| Public Works | 1 | \$3,000,000 | |
| Technical Assistance | 1 | \$116,667 | |
| Trade Adjustment Assistance | 1 | \$1,027,467 | |
| Grand Total | 13 | \$5,634,700 | |



Chelsea is a 1.8 square mile urban municipality on the northern shore of the Boston Inner Harbor, bordered by the cities of Boston, Revere, and Everett, Massachusetts. Chelsea is home to the Chelsea Food Distribution Cluster New England Produce Terminal, the largest food terminal market in the U.S. With over 100 private businesses providing fresh produce throughout New England and Eastern Canada, the Chelsea Food Cluster employs over 1,000 area residents. Chelsea has faced long-term and chronic unemployment rates as high as 9.4 percent, further compounded by low per-capita income and high poverty rates.

In FY 2018, EDA awarded \$3 million in Public Works funds to the City of Chelsea with assistance from the Metropolitan Area Planning Commission, to provide infrastructure improvements to traverse the vital industrial area and its existing produce distribution facilities and logistics, wholesale trade, manufacturing and transportation firms. Businesses needed adequate connectivity in order to access regional highway systems, airports and the Port of Boston in order to transport produce to and from the distribution facilities.

With this investment, New England Produce Center has committed to creating 1,000 new jobs, saving 1,200 jobs, and leveraging \$8,697,974 in private investment. In addition, the infrastructure improvements will create new opportunities for other agricultural, distribution and manufacturing businesses in the area planning to expand their businesses.

| Michigan | | | |
|-----------------------------|-------------|-------------|--|
| Program | # of grants | Sum of | |
| Category | per state | EDA \$ | |
| Economic Adjustment | | | |
| Assistance | 1 | \$40,000 | |
| Planning | 6 | \$733,000 | |
| Public Works | 3 | \$4,905,625 | |
| Technical Assistance | 3 | \$242,000 | |
| Trade Adjustment Assistance | 1 | \$1,075,632 | |
| Grand Total | 14 | \$6,996,257 | |



Between Junction and Airport Road in Saginaw, Michigan is a historic transportation route. Dixie Highway is a critical corridor that provides area manufacturers with immediate access to Interstate 75. In addition, Dixie Highway serves as the major gateway to Michigan's number one tourist destination, the City of Frankenmuth, also known as *Michigan's Little Bavaria*.

In FY 2018, EDA awarded \$2 million in Public Works funds to the Saginaw County Road Commission for the reconstruction and expansion of Dixie Highway. It is estimated that the project will generate an immediate return on investment, with the creation of 54 jobs and \$6.5 million in private investment while simultaneously supporting increased economic opportunities for Amigo Mobility International Inc., Orchid Unique Orthopedic Solutions, GLE Precision, and numerous other companies. The project will also indirectly support dozens of tourism businesses in Frankenmuth, providing an annual economic impact of \$110 million on the regional economy.

| Minnesota | | |
|----------------------|-------------|-------------|
| Program | # of grants | Sum of |
| Category | per state | EDA \$ |
| Economic Adjustment | | |
| Assistance | 2 | \$212,858 |
| Planning | 6 | \$1,209,997 |
| Public Works | 2 | \$4,690,615 |
| Technical Assistance | 1 | \$160,373 |
| Grand Total | 11 | \$6,273,843 |



On January 30, 2018, Electrolux Corporation announced the closure of its freezer manufacturing plant, impacting over 900 workers in this community of 70,213 residents. As the City of St. Cloud's second largest private employer, these lost jobs will impact every sector of the community, including housing, small businesses, education, and entertainment. In addition, the closure leaves a 45-acre site, containing a 900,000-square foot manufacturing facility and an adjacent 14,560-square foot training center vacant.

In FY 2018, EDA awarded \$112,858 in Economic Adjustment Assistance funds to the City of St. Cloud to hire an economic recovery coordinator to complete an analysis of the economic needs of the City after the closure of the local manufacturing plant and facilitate the quick recovery from this massive loss.

It is expected that the project will retain 4,285 jobs, create 300 new jobs and leverage \$60 million in private investment.

| Mississippi | | | | |
|----------------------|-------------|-------------|--|--|
| Program | # of grants | Sum of | | |
| Category | per state | EDA \$ | | |
| Disaster Relief | 1 | \$1,000,000 | | |
| Economic Adjustment | | | | |
| Assistance | 2 | \$1,583,391 | | |
| Planning | 5 | \$842,000 | | |
| Public Works | 2 | \$3,370,675 | | |
| Technical Assistance | 1 | \$118,000 | | |
| Grand Total | 11 | \$6,914,066 | | |

The City of Baldwyn is located in Northeast Mississippi, 21 miles north of Tupelo. A six-inch natural gas line was installed in the late 1940s and early 1950s. Due to the scarcity of steel at the time, the line was made from steam pipe rather than steel pipe. This type of pipe is very thin and not designed for natural gas. The thin-walled steam pipe was considered dangerous and the gas line had become exposed in many areas over the last 60 years. The City was facing liability for damages if the line was to fail, and industry and business customers would be forced to close.

In FY 2018, EDA awarded \$1,555,675 in Public Works funds to the City of Baldwyn to upgrade the existing natural gas line that serves commercial and residential customers, plus two large industrial parks, to increase capacity and provide reliable service immediately and well into the future.

EDA funding was crucial to this project. The City cannot meet the needs of current and future customers until its natural gas service becomes reliable and safe. This project is anticipated to create 425 new jobs and support 1,439 existing jobs with private investments of \$56.6 million.

| Missouri | | | | |
|----------------------------|-------------|-------------|--|--|
| Program | # of grants | Sum of | | |
| Category | per state | EDA \$ | | |
| Disaster Relief | 1 | \$96,000 | | |
| Economic Adjustment | | | | |
| Assistance | 2 | \$2,229,940 | | |
| Planning | 20 | \$2,240,000 | | |
| Public Works | 2 | \$2,730,186 | | |
| Technical Assistance | 2 | \$215,625 | | |
| Trade Adjustment | | | | |
| Assistance | 1 | \$1,128,913 | | |
| Grand Total | 28 | \$8,640,664 | | |





A national nursing shortage is having negative impacts across the country, including less access to care, limited expansion of vital services, reduction in the quality and safety of care delivered, and strains on existing workforces. The impact of the nursing shortage was acutely felt in southwest Missouri. In fact, the Missouri Hospital Association reported in May 2017 that the staff nursing vacancy rate was up nearly seven percent that year, resulting in 16 percent of all staff nursing positions in Missouri hospitals going unfilled.

Cox College, located in Springfield, Missouri, offers a flagship nursing program to prepare nursing students for the complex skills required in today's health care landscape. However, the College's current nursing school facility was not able to meet the high demand of potential students or the need across the state for qualified, highly-trained nurses.

In FY 2018, EDA awarded \$2,230,186 in Public Works funds to Cox College to support regional workforce development in health care. The grant will help Cox College meet the industry demands by adding classroom space and new clinical areas as well as student-study and innovation spaces. The CoxHealth Foundation is working with more than a dozen local and regional health care providers who have pledged available and future positions for nurses who graduate from the Cox College nursing program. Cox College estimates that 465 jobs will be created through the expansion.

| Montana | | | | |
|----------------------|-------------|-------------|--|--|
| Program | # of grants | Sum of | | |
| Category | per state | EDA \$ | | |
| Economic Adjustment | | | | |
| Assistance | 2 | \$380,596 | | |
| Planning | 20 | \$1,845,000 | | |
| Public Works | 1 | \$486,000 | | |
| Technical Assistance | 1 | \$146,000 | | |
| Grand Total | 24 | \$2,857,596 | | |



Federal Communications Commission data from 2016 indicated that nationwide, 10 percent of Americans do not have access to broadband, with rural areas experiencing significantly greater challenges to access. This digital divide has a limiting effect on rural residents in terms of employment, K-12 and higher education learning opportunities, healthcare, and support for businesses to locate or grow in rural areas. In Montana this rural-urban divide is substantial. Ninety-two percent of Montanans who live in urban areas have access to high-speed Internet. But for rural Montanans only 59 percent have access.

In FY 2018, EDA awarded \$486,000 in Public Works funds to InterBel Telephone Cooperative in Eureka, Montana, to help support the delivery of high-speed Internet services and the installation of fiber-optic cable to business customers located in Eureka. When completed, the project will help stabilize the region's labor market through job creation and business expansion in information technology infrastructure. InterBel estimates that this investment will help create 62 jobs and leverage \$150,000 in private investment.

| Nebraska | | | | |
|--------------------|-------------|-------------|--|--|
| Program | # of grants | Sum of | | |
| Category | per state | EDA \$ | | |
| Planning | 7 | \$770,000 | | |
| Public Works | 2 | \$1,009,485 | | |
| Technical | | | | |
| Assistance | 1 | \$112,000 | | |
| Grand Total | 10 | \$1,891,485 | | |



Douglas County, Nebraska and the Omaha metropolitan area is home to five Fortune 500 companies. An additional thirty Fortune 500 companies with manufacturing plants are in the metropolitan area. The region's economy is well diversified and acknowledged for its high quality of life, solid economy, and low cost of living. At the same time, there are serious inequities, with several areas of the county suffering high rates of poverty and inequalities in education. Manufacturers in the Omaha metropolitan area report that the shortage of qualified workers is their main challenge.

Recognizing these challenges, Metropolitan Community College (MCC) launched a new Center for Advanced and Emerging Technology on its Fort Omaha Campus in 2017 to support demonstrations, workforce training, and pilots of new industry. The Center's goal is to bring companies to campus to work side-by-side with faculty and students to simultaneously expand and enhance the region's workforce pipeline, especially ensuring that students from high poverty neighborhoods have access to these career-boosting opportunities.

In FY 2018, EDA awarded \$393,812 in Public Works funds to MCC to remodel and retrofit the existing facility to expand and enhance hands-on, experimental learning in digital design, prototyping, and sustainable technology. MCC works closely with a variety of local industry partners, creating a pipeline for workers to enter good jobs in the region. MCC estimates that 450 jobs will be created because of this project.

| Nevada | | |
|----------------------|-------------|-----------|
| Program | # of grants | Sum of |
| Category | per state | EDA \$ |
| Economic Adjustment | | |
| Assistance | 1 | \$80,000 |
| Planning | 1 | \$80,000 |
| Technical Assistance | 1 | \$125,000 |
| Grand Total | 3 | \$285,000 |

Straddling the California-Nevada state line in the Sierra Nevada Mountains, Lake Tahoe is the largest Alpine Lake in North America. The region has a primarily tourism-based economy, focusing on skiing in the winter and water sports in the summer. The region has struggled to diversify the economy, create jobs outside of tourism, and increase resiliency due to the lack of broadband

In FY 2018, EDA awarded \$80,000 in Economic Adjustment Assistance funds to the Tahoe Prosperity Center, a regional non-profit economic development organization, to better understand the challenges facing broadband deployment by conducting a feasibility study to determine alternatives and a path forward to provide business speed broadband to the entire basin. The Tahoe Basin covers communities in six counties in two states, creating many bureaucratic as well as geographic obstacles to potential service providers and fragmented and uneven service.

With the project well underway, the Prosperity Center is making progress to better facilitate broadband deployment around the lake, diversifying their economy by growing their emerging environmental innovation and health and wellness industry sectors, and entice many of their second homeowners to spend more time and conduct more business in the Tahoe Basin.

| New Hampshire | | |
|--------------------|-------------|-----------|
| Program | # of grants | Sum of |
| Category | per state | EDA \$ |
| Planning | 3 | \$280,000 |
| Grand Total | 3 | \$280,000 |

New Hampshire has operated without a statewide economic development plan for the past 15 years and as a result, the state's economic development efforts have been fragmented among communities and regions, with no core statewide economic vision or goals around which resources and efforts can be directed. New Hampshire has three Economic Development Districts, which include approximately one third of the state's geographic area and an EDA-funded CEDS in a fourth region in the central part of the state.

The state's Department of Resources and Economic Development (DRED) recognized that a state plan was essential to meet its' economic needs during the next ten years. The 2008 recession affected New Hampshire's entire economic picture, but most of the state's programs and policies remain unchanged. DRED believes that a state plan will help prepare the state for future economic challenges as well as address the needs of the regions that are struggling to fully adapt to current economic realities.

In FY 2018, EDA awarded \$140,000 in Partnership Planning funds to the New Hampshire Department of Business and Economic Affairs to create a statewide economic development strategic plan. The plan will integrate numerous existing plans and include elements such as industry cluster analysis, economic and workforce development structures, foreign direct investment opportunities, economic resiliency, communications strategies, and public input.

| | New Jersey | |
|--------------------|-------------------|-------------|
| Program | # of grants | Sum of |
| Category | per state | EDA \$ |
| Planning | 1 | \$70,000 |
| Public Works | 2 | \$4,416,805 |
| Technical | | |
| Assistance | 1 | \$116,667 |
| Grand Total | 4 | \$4,603,472 |



Unmanned Aircraft Systems (UAS) represent an escalating technological growth vehicle in the aerospace industry. These systems also reflect the fastest growing aerospace technology in the world today. Southern New Jersey finds itself with a unique advantage with respect to the proximity of special use airspace. There are several airports in South Jersey capable of hosting every UAS currently operating or in the developmental phase. Atlantic City International Airport offers full air traffic control services, ample ramp space, and close proximity to restricted and warning airspace.

The addition of the Stockton Aviation Research & Technology Park at the Federal Aviation Administration (FAA) William J. Hughes Technical Center also creates a synergy between aerospace and government agencies not available at any other location in the nation. Furthermore, aviation academies and other new educational and job training programs will provide career employment in this high-tech industrial sector. Despite all of these assets, the region lacks suitable space for UAS companies to research and produce their products.

In FY 2018, EDA awarded \$3 million in Public Works funds to the County of Cape May for the construction of a facility that will be specially designed to accommodate the needs of five UAS companies: American Aerospace, D-Tech International, USA, Sky Scape Industries, and Cellular Tech, which have committed to locating in the facility. This EDA investment will assist these companies with developing and manufacturing UAS drones. The project will create at least 130 permanent jobs and leverage \$1.9 million in private sector investment.

| New Mexico | | | |
|----------------------|-------------|-------------|--|
| Program | # of grants | Sum of | |
| Category | per state | EDA \$ | |
| Assistance to Coal | | | |
| Communities | 1 | \$1,000,300 | |
| Economic Adjustment | | | |
| Assistance | 3 | \$1,100,000 | |
| Planning | 1 | \$70,000 | |
| Public Works | 3 | \$3,100,000 | |
| Technical Assistance | 2 | \$225,700 | |
| Grand Total | 10 | \$5,496,000 | |



The Village of Los Lunas in New Mexico has suffered from long-term economic distress, with an unemployment rate two points higher than the national average. Business attraction has been hampered by a lack of skilled workers to fill positions as steel workers, soil engineers, and electricians. The region is also experiencing a decrease in population due primarily to outmigration. Despite these challenges, the Village of Los Lunas has found itself on the cusp of a major economic boon.

With a population of 15,000, the Village is experiencing tremendous growth on its west side. To capitalize on investment, the Village looked towards developing the Central New Mexico Rail Park. The park will house manufacturing, assembly, warehousing, distribution and other logistic business sectors that will benefit from rail access.

In FY 2018, EDA awarded \$1.3 million in Public Works funds to the Village of Los Lunas to support water infrastructure to the park. The project will enhance the attractiveness of a site already certified and marketed by Burlington Northern Santa Fe, located off I-25 and I-40, and within 30 miles of an international airport, thereby providing much needed employment in the region. The initial job impact of the project is over 3,000 jobs, with more expected in the near future. This project will finally allow the region much needed intermodal freight capabilities to take advantage of freight flows through the region that will benefit the local economy.

| New York | | |
|--------------------|-------------|-------------|
| Program | # of grants | Sum of |
| Category | per state | EDA \$ |
| Planning | 11 | \$723,520 |
| Public Works | 3 | \$3,703,000 |
| Technical | | |
| Assistance | 3 | \$333,334 |
| Trade Adjustment | | |
| Assistance | 1 | \$989,488 |
| Grand Total | 18 | \$5,749,342 |

The Southern Tier West, an area that includes Allegany, Cattaraugus and Chautauqua counties in the Appalachian region of New York State abutting Pennsylvania, is one of the poorest regions of New York and also contains the highest concentration of privately-owned forest land in the state.

In FY 2018, EDA awarded \$1.5 million in Public Works funds to the State University of New York Research Foundation (SUNY RF) to assist in the renovation of an existing, privately-owned facility, construction of an addition, and the purchase of equipment. The Biorefinery Development and Commercialization Center (BDCC) is a scale-up prototype facility using the SUNY RF - Applied Biorefinery Sciences patented Hot Water Extraction process. The BDCC will take a fully proven 200-pound batch laboratory process and put in place a three ton a day prototype, continuous-processing system. The scale-up prototype will be used to develop full-scale commercial bio refineries of 700 tons a day facilities in the New York State Southern Tier. The wood used in the facility will be from tops and scrap wood, which would develop new markets in the region for landowners and encourage improved management of regional forests.

Once completed, the facility will assist private and public partners with leveraging wood resources to create sustainable businesses using advanced manufacturing processes. The project is expected to create five jobs in the next three to five years and over 260 jobs in five to nine years and leverage \$500 million in private investment.

| North Carolina | | |
|----------------------|-------------|--------------|
| Program | # of grants | Sum of |
| Category | per state | EDA \$ |
| Disaster Relief | 1 | \$2,031,480 |
| Economic Adjustment | | |
| Assistance | 2 | \$70,000 |
| Planning | 9 | \$1,360,036 |
| Public Works | 5 | \$8,842,975 |
| Technical Assistance | 3 | \$354,000 |
| Grand Total | 20 | \$12,658,491 |



Nestled in the picturesque Appalachian Mountains, Sylva, North Carolina, sits squarely in the midst of a region known for tourism, arts, and outdoor recreation. While these assets continue to be recognized, local leaders understand that without corresponding access to health care, the region's economic potential would be stymied.

Southwestern Community College (SCC) has long provided a critical talent pipeline for healthcare jobs in the region. Demographic shifts in the region to an older population demanded greater numbers of specially trained workers for regional hospitals, clinics and long-term care facilities. As college leaders began assessing growth plans for the institution, the economic rationale for growing the health sciences programs was unmistakable. All the allied health programs at SCC reached capacity and had significant numbers of prospective students who were unable to be admitted due to class size limits.

In FY 2018, EDA awarded \$2,015,395 in Public Works funds to Jackson County and SCC to support the construction of a new 55,448 square-foot Health Sciences Building. This new building creates space for three new programs and expands the capacity of all the college's existing health sciences programs, providing enrollment opportunities for 288 additional students. As a result, this project is expected to create 236 jobs, save 127 jobs, and bring in \$1.25 million in private investment.

| North Dakota | | |
|--------------------|-------------|-------------|
| Program | # of grants | Sum of |
| Category | per state | EDA \$ |
| Planning | 16 | \$1,585,000 |
| Technical | | |
| Assistance | 1 | \$100,000 |
| Grand Total | 17 | \$1,685,000 |



The University of North Dakota (UND) is considered a pioneer in Unmanned Aircraft Systems (UAS) innovation. The University is uniquely located in the heart of an emerging UAS industry cluster, surrounded by small startups, cutting-edge industry leaders and anchored by the UAS Test Site at Grand Forks Air Force Base.

North Dakota has historically faced economic challenges resulting from its dependency on the agriculture and energy markets. Fluctuations and sharp downturns in these markets have only deepened the need for diversification. While the UND region continues to recover from job losses resulting from the downsizing of the Grand Forks Air Force Base, new economic opportunities have emerged from its new initiative in UAS. UND supported the regional and state efforts to capitalize on the open UAS market, which resulted in North Dakota securing one of the nation's first UAS test sites and the first commercial UAS business and aviation park.

In FY 2018, EDA awarded \$100,000 in Technical Assistance funds to UND to develop the UND Center for Autonomous Systems. The Center will facilitate the commercialization of autonomous systems innovation, which supports economic diversification and advances the state's position as a hub for the nation's growing UAS industry. Identified innovations are supported by targeted technical assistance and individual commercialization plans through a network of UND Center resources and external partners. The Center provides concept development, market research, patent and trademark searches, business planning, access to capital and acceleration and incubation. Internships and experiential learning opportunities address the need for industry-specific workforce development to facilitate sustainable business growth within this industry cluster.

| Ohio | | |
|----------------------|-------------|-------------|
| Program | # of grants | Sum of |
| Category | per state | EDA \$ |
| Assistance to Coal | | |
| Communities | 3 | \$5,467,800 |
| Planning | 1 | \$70,000 |
| Public Works | 1 | \$958,885 |
| Technical Assistance | 3 | \$258,205 |
| Grand Total | 8 | \$6,754,890 |



Ohio University's George V. Voinovich School of Leadership and Public Affairs in partnership with the Ohio Valley Regional Development Commission (OVRDC) are aiding communities in the OVRDC region that have been impacted by the decline in the coal economy. The closure of two Dayton Power & Light facilities in Adams County will have a significant detrimental impact on Adams and surrounding counties, representing the loss of 370 direct jobs at the facilities and 1,131 jobs overall.

In FY 2018, EDA awarded \$1,603,204 in Assistance to Coal Communities funds to Ohio University for the Building Opportunities Beyond Coal Accelerating Transition Network project. This network will utilize economic development resources and regional collaboration to integrate activities across the OVRDC region and to accelerate the region's transition out of the coal economy via entrepreneurial growth, workforce development, cluster expansion, Opportunity Zone enhancement, and identification of infrastructure investment needs to access local, national and global markets. Three Economic Recovery Coordinators will provide services to Adams, Lawrence, and Scioto Counties.

The results of the project will yield employment opportunities via a diversified economy for displaced workers and new opportunities for entrepreneurs and manufacturers. Ohio University and OVRDC will serve as catalysts and coordinators for economic development for this twelve-county district in southern Ohio.

| Oklahoma | | |
|----------------------|-------------|-------------|
| Program | # of grants | Sum of |
| Category | per state | EDA \$ |
| Economic Adjustment | | |
| Assistance | 1 | \$277,184 |
| Planning | 2 | \$134,000 |
| Public Works | 2 | \$1,990,000 |
| Technical Assistance | 1 | \$112,850 |
| Grand Total | 6 | \$2,514,034 |



The City of Sapulpa, Oklahoma, is located in the northeastern portion of Creek County. Founded in the late 1800s with the emergence of the railroad system and the discovery of oil in the area, the region is still largely dependent on the energy industry for new business development and growth of existing businesses. The railroad infrastructure, including the "wye" track in Sapulpa, still exists. However, direct and indirect opportunities that come from railroad operations are still limited. Data from the American Community Survey indicates that 15.7 percent of Creek County's 71,312 residents live in poverty, with low per capita income and high unemployment.

In FY 2018, EDA awarded \$1.5 million in Public Works funds to the City of Sapulpa to purchase 225 acres of vacant land to attract a major company, as well as possible related companies, to the area. The initial private investment will help construct a headquarters campus with executive offices and a manufacturing and distribution facility. The project consists of six miles of sanitary sewer critical to this development. In addition to necessary infrastructure, the project is also supported through long-term intergovernmental collaboration between the federally recognized Native American tribe of the Muscogee (Creek) Nation ("the Nation") and the City of Sapulpa. In support of the project, the Nation has pledged to offer significant assistance for the recruitment and training of new employees to meet the workforce demands for construction of the proposed project via partnerships with various entities such as the College of the Muscogee Nation and regional Technical Schools.

This project will lead to much needed economic diversification in the area, helping the region remain more resilient to downturns in the energy sector. Initial estimates show 1,515 jobs created and private investment of \$813 million, which is expected to grow as related industries move into the area improved by the sanitary sewer.

| | Oregon | |
|--------------------|-------------|-------------|
| Program | # of grants | Sum of |
| Category | per state | EDA \$ |
| Planning | 17 | \$1,820,000 |
| Public Works | 2 | \$4,134,514 |
| Technical | | |
| Assistance | 3 | \$218,025 |
| Grand Total | 22 | \$6,172,539 |

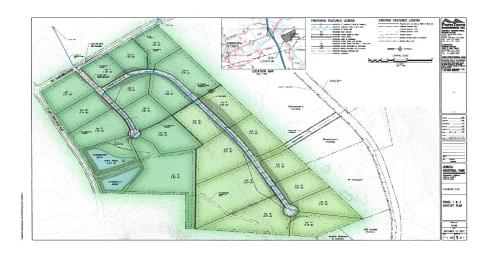


The Oregon Manufacturing Innovation Center (OMIC) facility in Scappoose, Oregon is the anchor for a planned innovation park. OMIC is a partnership of industry leaders in advanced manufacturing and higher education institutions, based on the model of the University of Sheffield's Advanced Manufacturing Research Centre in Great Britain.

OMIC partnered with Oregon Institute of Technology, Portland Community College, Oregon State University, and Portland State University to generate a plan to retrofit the existing Scappoose facility to convert it into an advanced manufacturing research and training facility. The plan is for OMIC to be a co-located Research and Development (R&D) and Training Center run by Portland Community College. It will augment the Greater Portland area's metals, machinery and manufacturing industry and train the next advanced manufacturing workforce.

In FY 2018, EDA awarded \$2,984,514 in Public Works funds to the Oregon Institute of Technology to retrofit and equip OMIC's Scappoose facility into the R&D and Training Center. The project has the potential to create up to 978 new jobs, retain over 500 existing jobs and result in \$692.4 million in private investment. In addition, the availability of approximately 400 acres of vacant land surrounding the facility allows for growth and co-location of industry research and production facilities.

| Pennsylvania | | |
|-----------------------------|-------------|-------------|
| Program | # of grants | Sum of |
| Category | per state | EDA \$ |
| Assistance to Coal | | |
| Communities | 3 | \$5,506,758 |
| Planning | 7 | \$490,000 |
| Public Works | 1 | \$155,000 |
| Technical Assistance | 1 | \$116,667 |
| Trade Adjustment Assistance | 1 | \$1,155,374 |
| Grand Total | 13 | \$7,423,799 |



Juniata County is located in rural central Pennsylvania midway between the City of Harrisburg and Penn State University. Locally, there is a lack of available industrial space necessary to attract new businesses and allow existing manufacturing companies to expand. This region was highly impacted by the decline in the local coal industry. Because of the decline, the area suffers from high unemployment and low wages. Currently, Juniata County Industrial Park is filled to capacity which shows a demand for growth.

In FY 2018, EDA awarded \$1,890,000 in Assistance to Coal Communities funds to the Juniata Business and Industry, Inc., for assistance to provide fiber optic cable to the industrial park and surrounding area, a new access road, a gravity sewer line, a water line, and a storm water line. The Juniata County Industrial Park has 24 businesses with over 460 employees. This project will expand the infrastructure to serve an additional 12 lots where up to 12 companies will locate and employ approximately 230 people and offer family-sustaining wages.

With this EDA investment, SEDA-Council of Governments Natural Gas Cooperative has also committed to expanding into the park. This expansion is creating individual "gas islands" in rural areas where hard-lines do not exist. This capability expands the potential for manufacturing opportunities that didn't previously exist by providing a "virtual pipeline" solution.

| Puerto Rico | | |
|--------------------|-------------|--------------|
| Program | # of grants | Sum of |
| Category | per state | EDA \$ |
| Disaster Relief | 9 | \$19,948,890 |
| Technical | | |
| Assistance | 1 | \$116,667 |
| Grand Total | 10 | \$20,065,557 |



In response to the massive destruction caused by Hurricanes Irma and Maria, Bio-nuclear of Puerto Rico, Inc. sought to help the Commonwealth of Puerto Rico both physically and economically by addressing future natural disasters and the persistent poverty in the area.

In FY 2018, EDA awarded \$4,442,000 in Disaster Relief funds to the Puerto Rico Science, Technology and Research Trust to construct a 30,000 square-foot building called The Forward Center, which will house up to 60 technology startups, and Bio-nuclear of Puerto Rico, a manufacturing company that researches and develops prototype activity or prototypes of neuro-modulator medical devices. The project provides space to expand Bio-nuclear's operations, thereby creating new high-skill jobs. It also supports local entrepreneurship by providing colocation space for early-stage companies enrolled in Parallel18 Venture's programs. This will help the Puerto Rican economy diversify, promote resiliency, and addresses out-migration by providing attractive facilities for Puerto Rican entrepreneurs to grow their early stage businesses without relocating to the mainland.

According to grantee estimates, the project is expected to create 687 jobs. In addition, this project will advance the establishment of the Governor's Economic Recovery Plan for Puerto Rico and promote bio-tech research and development and advanced manufacturing as leading initiatives to drive the economic recovery of Puerto Rico.

| Rhode Island | | |
|--------------------|-------------|-------------|
| Program | # of grants | Sum of |
| Category | per state | EDA \$ |
| Public Works | 1 | \$1,661,500 |
| Grand Total | 1 | \$1,661,500 |



The aging infrastructure in the Port of Galilee in Providence, Rhode Island, has negatively impacted the viability of the commercial fishing industry in the Port and the businesses tied to the fishing industry. Specific concerns center on the integrity of the bulkhead along portions of the wharf and the structurally deficient state-owned piers and docks.

A January 2017 comprehensive engineering assessment of the Port facilities identified more than \$11 million in repairs and upgrades to deteriorating piers, bulkheads, and utilities that are necessary for the port to continue operating safely and efficiently as Rhode Island's largest commercial fishing port, comprised of 37 piers and related facilities supporting 260 commercial fishing vessels.

In FY 2018, EDA awarded \$1,661,500 in Public Works funds to the University of Rhode Island, Department of Environmental Management to replace three piers, repair damaged bulkheads, install pilings, and upgrade electrical service to maintain the functionality of the Port. This EDA investment is critical to the region's commercial fishing and tourism industries, and retaining the economic viability of the Port. This project is anticipated to help create 22 new jobs, retain 72 existing jobs and leverage \$1.2 million in private investment.

| South Carolina | | |
|----------------------|-------------|-------------|
| Program | # of grants | Sum of |
| Category | per state | EDA \$ |
| Disaster Relief | 2 | \$1,992,940 |
| Economic | | |
| Adjustment | | |
| Assistance | 1 | \$3,000,000 |
| Public Works | 2 | \$2,380,000 |
| Technical Assistance | 1 | \$118,000 |
| Grand Total | 6 | \$7,490,940 |

Piedmont Technical College, located in Greenwood County, South Carolina, was once dependent on the many textile mills that dotted the region. While very few textile mills remain in operation, the manufacturing roots of the state and region have helped attract new industries. As modern manufacturing relies heavily on technology, advanced skills and training will be required to meet the anticipated demand.

In FY 2018, EDA awarded \$1.5 million in Public Works funds to Piedmont Technical College, Inc., and the Piedmont Technical College Area Commission to assist with the construction of the Upstate Center for Manufacturing Excellence on the college campus in Greenwood, South Carolina. The Center will feature state-of-the-art equipment and resources to support the College's advanced manufacturing workforce training programs including mechatronics, welding, and machine tool technology.

The grantees estimate that EDA's investment will help generate 86 jobs and over \$16 million in private investment. It is anticipated that the full impact of the project will include over \$40 million in private investment and 215 jobs in the region.

| South Dakota | | |
|----------------------|-------------|-------------|
| Program | # of grants | Sum of |
| Category | per state | EDA \$ |
| Economic Adjustment | | |
| Assistance | 1 | \$686,586 |
| Planning | 11 | \$647,000 |
| Public Works | 1 | \$969,000 |
| Technical Assistance | 1 | \$145,000 |
| Grand Total | 14 | \$2,447,586 |



Lake Norden is a small, rural town in northeastern South Dakota that is largely dependent on its manufacturing industry. Its main employer, a cheese manufacturer, consumes about 85 percent of the town's water on a monthly basis. When this company wanted to make its largest capital improvement project in its history, it approached the city for needed water quality and quantity improvements at the local water treatment plant. These improvements will greatly enhance the quality of water in Lake Norden, eliminating the high concentrations of iron and manganese and making the water treatment plant more efficient.

In FY 2018, EDA awarded \$969,000 in Public Works funds to the City of Lake Norden for the development of a new wellfield, piping from the wellfield to the water treatment facility, and additional improvements to the water treatment facility. The cheese manufacturing company has committed to investing more than \$220 million and creating 125 jobs for the region. The new employees will be recruited from the 11 surrounding South Dakota communities from which its current workforce is also generated. The company's products will be distributed throughout all 50 states and exported around the globe.

| Tennessee | | |
|----------------------|-------------|-------------|
| Program | # of grants | Sum of |
| Category | per state | EDA \$ |
| Assistance to Coal | | |
| Communities | 1 | \$1,500,000 |
| Economic Adjustment | | |
| Assistance | 1 | \$190,916 |
| Planning | 7 | \$1,470,000 |
| Public Works | 3 | \$3,872,000 |
| Technical Assistance | 2 | \$236,000 |
| Grand Total | 14 | \$7,268,916 |



Franklin County, which lies in central Tennessee, had long been dependent on the coal-powered plant operated by Tennessee Valley Authority (TVA) in Jackson County, Alabama, for economic opportunity. Closure of the plant, which was one of TVA's largest coal-powered plants and at one time employed over 500 people, resulted in economic hardship for Franklin County. To further economic growth following the closure, Franklin County identified continuing education as a need to encourage expansion and location of industry to the area.

In FY 2018, EDA awarded \$2 million in Public Works funds to Franklin County and the Tennessee College of Applied Technology to construct a facility to house six high-demand and advanced-skill training programs that will support manufacturing and healthcare in the area. In addition, Franklin County was awarded \$4.9 million in Community Development Block Grant funding from the state of Tennessee to support the project.

With this investment, Baxter Enterprises, Phoenix Boats, Diversatech Plastics, and Southern Tennessee Regional Health System-Winchester have committed to creating 250 new jobs, retaining 20 jobs and supporting \$7.5 million in private investment. In addition, Franklin County is home to Nissan Motor Corporation, which will utilize the facility for their future training needs.

| Texas | | |
|-----------------------------|-------------|--------------|
| Program | # of grants | Sum of |
| Category | per state | EDA \$ |
| Disaster Relief | 14 | \$33,830,000 |
| Economic Adjustment | | |
| Assistance | 6 | \$2,490,000 |
| Planning | 21 | \$4,300,000 |
| Public Works | 6 | \$6,950,000 |
| Technical Assistance | 4 | \$413,550 |
| Trade Adjustment Assistance | 1 | \$1,145,078 |
| Grand Total | 52 | \$49,128,628 |



When Hurricane Harvey made landfall on August 25, 2017, the eye of the storm passed 10 miles north of the City of Port Aransas, inundating the town with storm surge and high winds exceeding 140 mph. As the town was evacuated, the storm disrupted businesses and destroyed essential infrastructure, including the Port Aransas Municipal Marina. In the wake of this destruction, City residents had to look outside of Port Aransas for work and the revenue from the City's marina, usually over \$600,000 per year, decreased by 43 percent.

In FY 2018, EDA awarded \$5 million in Disaster Relief funds to the City of Port Aransas for the purchase of property needed to house essential infrastructure and make much needed enhancements to the marina to protect against future storms, including improvements to floating and fixed docks, as well the pavilion and Harbor Master Office. As part of the City's overall recovery and resiliency plan, the City planned to rebuild and improve the marina, ensuring that it was built back stronger and more resilient.

The new infrastructure will protect the marina from similar damage in future weather events limiting the likelihood of the same economic devastation caused by Harvey. Not only will this improve outcomes in future disasters, but it is calculated to attract back current and draw future businesses, as they can be assured they will be better protected from future storms. Initial estimates reflect the creation of 61 new jobs and the retention of 71 jobs. In addition, expediting the repairs will allow community members, many of whom had to leave to find employment elsewhere following the storm, to come home and go back to work.

| Utah | | |
|----------------------|-------------|-------------|
| Program | # of grants | Sum of |
| Category | per state | EDA \$ |
| Economic Adjustment | | |
| Assistance | 1 | \$875,048 |
| Planning | 7 | \$490,000 |
| Public Works | 2 | \$2,068,427 |
| Technical Assistance | 1 | \$143,000 |
| Grand Total | 11 | \$3,576,475 |



Provo is one of the fastest-growing cities in Utah and offers a great quality of life. As the city looked to attract more businesses to its growing community, it found that the local business park needed upgrades to allow for companies to expand or locate there. Medic-Life, a smart medical equipment company, wanted to establish its headquarters in the park. The company's headquarters would require a cadre of highly-paid and highly-skilled managers and engineers to develop their products.

In FY 2018, EDA awarded \$1,819,227 in Public Works funds to the Provo City Corporation to expand the Mountain Vista Business Park by constructing roadway and utility infrastructure needed to support this business expansion and development.

This project will help Provo further develop an emerging technology and manufacturing campus inside the Mountain Vista Business Park. The city estimates that this investment will lead to 450 new jobs and will spur \$35 million in private investment.

| Vermont | | |
|----------------------|-------------|-------------|
| Program | # of grants | Sum of |
| Category | per state | EDA \$ |
| Economic | | |
| Adjustment | | |
| Assistance | 2 | \$752,420 |
| Planning | 2 | \$140,000 |
| Technical Assistance | 1 | \$330,000 |
| Grand Total | 5 | \$1,222,420 |



Fairfax, Vermont, is just outside of the Burlington-South Burlington Metropolitan Statistical Area and, while the town hosts to a portion of Interstate 89, the commercial and economic benefits of the Interstate within the town have yet to be fully realized. Limited access to water and wastewater infrastructure also plays a role in the town's ability to attract new job-creating businesses.

In 2017, Runamok Maple, a manufacturer of niche maple syrup, purchased a 50,000 square foot pre-engineered metal building in Fairfax that once housed a Milton Bradley wood products division, but the location lacked sufficient water and wastewater access.

In FY 2018, EDA awarded \$463,000 in Economic Adjustment Assistance funds to the Town of Fairfax to support municipal water and wastewater extension and access, which is crucial to the Runamok Maple business and long-range plan to house other food manufacturing startups. This EDA investment helped to close the financial gap for the project's completion along with \$263,000 from the Northern Border Regional Commission. Runamok Maple plans to create up to 189 new jobs over nine years and anticipates up to \$3 million in private investment as a result of its improved operations and support for other food manufacturing startups.

| Virgin Islands | | |
|--------------------|-------------|-----------|
| Program | # of grants | Sum of |
| Category | per state | EDA \$ |
| Disaster Relief | 1 | \$304,000 |
| Grand Total | 1 | \$304,000 |



Following Hurricanes Irma and Maria in 2017, the U.S. Virgin Islands (USVI) has an urgent need for economic recovery support and improved resiliency. The islands' economy had just begun to emerge from the fallout from the 2008 economic recession and 2011 closure of the Hovensa Oil Refinery prior to the hurricanes. The hurricanes halted that progress and further impacted the economy including lost output, declines in employment, substantial increases in initial unemployment claims, and declines in tourism.

In FY 2018, EDA awarded \$304,000 in Disaster Relief funds to the Government of the USVI for the development of a disaster resiliency plan that helps the USVI Bureau of Economic Research develop a Post-Disaster Resiliency Comprehensive Economic Development Strategy (CEDS) and Tourism Master Plan (TMP).

The USVI TMP will assess the tourism products and assets to understand what is in place, being rebuilt, or has closed. The goal is to develop a TMP that makes the tourism industry more competitive and resilient to natural, economic, and other disasters. Salient topic areas include destination audit and tourism asset inventory, destination assessment and stakeholder engagement, situational analysis, destination development, and action plan. The work will also support an updated CEDS that is integrated and coordinated with other post-disaster efforts.

| | Virginia | |
|--------------------|-------------|-------------|
| Program | # of grants | Sum of |
| Category | per state | EDA \$ |
| Planning | 10 | \$700,000 |
| Public Works | 1 | \$3,150,000 |
| Technical | | |
| Assistance | 1 | \$116,663 |
| Grand Total | 12 | \$3,966,663 |



According to a 2015 report by the Manufacturing Institute and Deloitte Consulting LLP, over 3.4 million manufacturing jobs will need to be filled across the United States over the next decade. The study also shows that thousands of additional manufacturing workers will be needed in Virginia to fill available job openings in advanced manufacturing, including in the Virginia Tobacco Region. Three occupational categories that are expected to face particularly acute talent shortages in the next decade: machinists, welders, and industrial machinery mechanics (a.k.a. mechatronics), were identified.

In FY 2018, EDA awarded \$3,150,000 in Public Works funds to the Commonwealth Center for Advanced Manufacturing (CCAM) to support the construction of a new building expansion to house the CCAM Apprentice Academy. The building will include classroom space, administrative support space, a break room, restrooms, and a high bay training area.

The CCAM is in the process of building a state-of-the-art education facility in automation, mechatronics, and machining. Through CCAM, apprentices and trainees can develop industry ready skills that will help to address the workforce skills gap in Virginia's manufacturing sector. CCAM research supports an array of sectors including aerospace, energy, transportation and national security. CCAM is a member-based non-profit with over 30 members, including Rolls-Royce, Siemens, Airbus, and Newport News Shipbuilding, the University of Virginia, Virginia Tech, Virginia Commonwealth University, Virginia State University, and Old Dominion University.

| Washington | | |
|----------------------|-------------|-------------|
| Program | # of grants | Sum of |
| Category | per state | EDA \$ |
| Assistance to Coal | | |
| Communities | 1 | \$300,000 |
| Disaster Relief | 1 | \$7,110,012 |
| Economic Adjustment | | |
| Assistance | 1 | \$30,000 |
| Planning | 10 | \$1,063,000 |
| Technical Assistance | 2 | \$200,000 |
| Trade Adjustment | | |
| Assistance | 1 | \$1,286,622 |
| Grand Total | 16 | \$9,989,634 |



The Port of Pasco is located in south-central Washington adjacent to the Columbia River. Pasco is one of three contiguous cities known as the Tri-Cities, the major population center in the region. The Port of Pasco operates the Big Pasco Industrial Center which consists of warehouses and manufacturing facilities that utilize multi-modal transportation access from barge to rail and road. The region's main economy is dependent upon agriculture production and processing. In February 2017, the Port was impacted by severe storms. Roads were flooded and storm water retention created significant problems for their businesses and transportation networks.

In FY 2018, EDA awarded \$7,110,012 in Disaster Relief funds to the Port of Pasco for road repairs, storm water collection, management infrastructure to mitigate effects of the disaster, and to build future disaster resiliency.

The Port estimates that the EDA-funded infrastructure improvements will create an additional 270 jobs and retain an existing 100 jobs. The improvements will foster private sector investment and entrepreneurial growth, which will assist in stabilizing the local and regional economy and provide employment opportunities for the unemployed in an economically distressed community.

| West Virginia | | |
|----------------------|-------------|--------------|
| Program | # of grants | Sum of |
| Category | per state | EDA \$ |
| Assistance to Coal | | |
| Communities | 8 | \$5,784,200 |
| Disaster Relief | 1 | \$1,704,000 |
| Economic Adjustment | | |
| Assistance | 1 | \$1,212,000 |
| Planning | 11 | \$800,000 |
| Public Works | 2 | \$3,814,435 |
| Technical Assistance | 1 | \$116,667 |
| Grand Total | 24 | \$13,431,302 |



Brooke County, West Virginia, has suffered dramatic economic losses from the closure of coal, steel, industrial, and manufacturing facilities. The Ball Corporation, for example, shut down its manufacturing facility in 2017, displacing 320 employees. Brooke County and the rural town of Beech Bottom suffer from high unemployment and continue to struggle to diversify their economy and attract higher-wage jobs.

In FY 2018, EDA awarded \$2,640,000 in Public Works funds to the Business Development Corporation of the Northern Panhandle to rehabilitate the old Wheeling Corrugating Steel plant to allow for industrial expansion in this 480,000 square foot building. The Business Development Corporation had previously rented over 200,000 square feet of this facility to nine companies employing over 90 persons.

The roof needed to be replaced, portions of the electrical service upgraded, and concrete work on the remaining portion of the facility to site two new companies and facilitate one existing tenant expansion. This project serves as an anchor and a catalyst for diversification of industrial development in this rural area. With this investment, the three companies committed to the creation of 95 new jobs with a private investment of over \$1 million.

| Wisconsin | | | |
|--------------------|-------------|-------------|--|
| Program | # of grants | Sum of | |
| Category | per state | EDA \$ | |
| Disaster Relief | 1 | \$3,677,920 | |
| Planning | 5 | \$659,880 | |
| Public Works | 1 | \$3,000,000 | |
| Technical | | | |
| Assistance | 2 | \$230,000 | |
| Grand Total | 9 | \$7,567,800 | |



On July 19, 2017, the City of La Crosse Wisconsin, received 5.15 inches of rainfall in a 24-hour period. The rainfall event tied the record as the ninth wettest two-day rainfall in the City's history. It overwhelmed parts of the City's storm water system pipes, and pumping lift stations, causing surface flooding, erosion, and property damage.

Due to undersized and outdated storm water infrastructure, several of the City's storm water lift stations, located within the La Crosse North Watershed Plan, are unable to keep up with major rain events. The underperforming infrastructure reduces the area's ability to mitigate flooding during major rain events. The lack of adequate protection in developed areas as well as those with the potential for future development have become a priority for the region.

In FY 2018, EDA awarded \$3,677,920 in Disaster Relief funds to the City to redevelop and improve the critical storm water infrastructure in the La Crosse North Watershed Plan. The project increases the area's resilience, and ability to recover from major rain events and grow and sustain its economic base. According to grantee estimates, the project is anticipated to build resiliency within the flooded industrial areas and corridors of the City, which will generate 50 new jobs, save 20 jobs, and leverage \$10 million in private investment.

| | Wyoming | |
|--------------------|-------------|-------------|
| Program | # of grants | Sum of |
| Category | per state | EDA \$ |
| Assistance to Coal | | |
| Communities | 1 | \$2,258,559 |
| Planning | 1 | \$40,000 |
| Grand Total | 2 | \$2,298,559 |





Wyoming is the top coal-producing state in the United States, producing 41 percent of the country's coal. The state suffered recent economic impacts as a result of the downturn in the coal industry. Hundreds of coal industry workers have been laid off in recent years. Wyoming's long-term dependence on coal and other mineral extraction have exacerbated the economic impact on the state, its communities, and higher education as its funding sources are shrinking at the very time that these services are needed most to train and re-train workers, support diversification efforts, and fortify struggling economies.

Wyoming leaders have targeted the manufacturing sector for growth and regional economic diversification. The City of Sheridan and Northern Wyoming Community College joined together to support a growing local manufacturing and engineering business that produces protective covers for American warfighters.

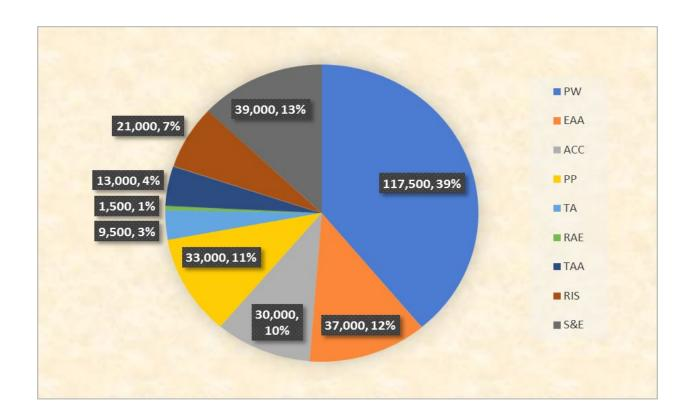
In FY 2018, EDA awarded \$2,258,559 in Assistance to Coal Communities funds to the Sheridan Economic and Educational Development Authority to fund the construction of a new manufacturing facility at the Sheridan High Tech Park. The investment will expand operations for the local manufacturing company. The project includes an insulated metal building structure, the purchase of equipment and materials, plumbing, electrical and data lines, and a fire suppression system. This investment supports the diversification of the economy, boosts new commercial and industrial development, and is expected to create 50 jobs and leverage \$1.1 million in private investment.



Statement of Appropriations for Fiscal Year 2018

(in thousands of dollars)

| EDA PROGRAM CATEGORY | Appropriations Fiscal Year 2018 |
|--|---------------------------------|
| Public Works (PW) | 117,500 |
| Economic Adjustment Assistance (EAA) | 37,000 |
| Assistance to Coal Communities (ACC) | 30,000 |
| Partnership Planning (PP) | 33,000 |
| Technical Assistance (TA) | 9,500 |
| Research and Evaluation (RAE) | 1,500 |
| Trade Adjustment Assistance (TAA) | 13,000 |
| Regional Innovation Strategies Program (RIS) | 21,000 |
| Economic Development Assistance Program (EDA) | P) |
| Subtotal | 262,500 |
| Salaries and Expenses (S&E) | 39,000 |
| TOTAL | 301,500 |



EDA Leveraging Goals for Private Sector

Section 603(b)(2) of the Public Works and Economic Development Act of 1965, as amended, requires EDA to include in its Annual Report to Congress a discussion of private sector leveraging goals set for investments awarded to (a) rural* and urban economically distressed areas; and (b) highly distressed areas.**

The following information is provided to respond to those requirements.***

(a) EDA's private sector leveraging goal with respect to grants awarded to rural and urban economically distressed areas

EDA has consistently shown sound results in attracting private capital investment in both rural and urban distressed communities.

In FY 2018, EDA invested 61.8 percent of its PW and EAA funds, including Revolving Loan Funds (RLFs), in rural areas which grantees expect will leverage over \$2.6 billion in private investment; 38.2 percent of the funds were invested in urban areas which grantees expect will leverage over \$1 billion in private investment.

(b) EDA's private sector leveraging goal with respect to grants awarded to highly distressed areas

EDA recognizes the importance of private capital investment for successful economic development and recognizes the importance of maintaining significant flexibility to assist those communities that are taking the first steps toward economic growth. Therefore, EDA often makes prudent investments in areas where leverage ratios are low.

In FY 2018, EDA invested 45.9 percent of all its PW and EAA funds, including RLFs, in highly distressed areas, which, according to recipient estimates, are projected to generate \$652.6 million in private investment.

***U.S. Department of Defense reimbursable investments and disaster supplemental investments are not included in these calculations.

^{*}Rural includes investments made to Indian tribes.

^{**}For an area to qualify as being highly distressed, one of the following criteria must be met: (a) a 24-month unemployment rate of at least 200 percent of the national average, (b) per capita income not more than 60 percent of the national average, or (c) a catastrophic disaster.

| Alabama Alabas Alabasa Admina Admina Admina Admina Admina Control Control Debrit of Columbia Floria Floria Floria Illunis Illunis Indah Illunis | | 53,070,848 2 | 2 | 0C11170 | \$1,05 2 \$1,88 | | \$6,794,557 | 4 | | | | | | \$11,033,405 |
|--|-------------|--------------|----|-----------------------|--------------------|----------------|----------------|-----|-------------|-------------|-----|-------------|---|---------------|
| olumbia etts | | 220 029 | | 0001100 | | | | | | \$118,000 | - | | | |
| Columbia etts | | 6500 357 | | 0771100 | | \$1,885,000 11 | 1 \$2,362,571 | 2 | | \$150,000 | - | | | 161,806,43 |
| olumbia etts | | 136,0039 | | | \$71 | \$710,000 6 | \$1,058,666 | 2 | | \$100,804 | _ | | | \$2,209,042 |
| f Columbia Columbia | | 100,200 | | | | | \$3,329,964 | 4 | | \$327,800 | 3 | | | \$4,250,121 |
| Columitàs | | \$200,000 | 1 | \$5,630,037 | 9 878 | \$782,165 10 | 0 \$17,810,338 | 9 | | \$252,706 | 3 | \$1,373,911 | _ | \$26,049,157 |
| Columbta | | | | \$51,300 | 1 \$47 | \$471,000 7 | | | | | - | \$1,483,059 | - | \$2,850,300 |
| Columbia | | | | | SIC | \$160,000 3 | | | | \$116,667 | - | | | \$276,667 |
| Columbia | | | | | _ | | \$1,975,800 | - | | \$116,667 | _ | | | \$2,092,467 |
| - The state of the | | \$100,000 | | 2000,000 | - 0 | 00000 | 000 | | \$1,098,990 | 1 \$898,540 | 4 0 | | | \$2,697,530 |
| SER SERVICE SE | | \$32,719,345 | 9 | \$1,896,304 | . 20 | \$630,000 | \$ \$1,000,000 | | | \$236,000 | 7 | | - | 536,481,649 |
| SER SERVICE SE | | \$3,710,104 | 3 | \$750,000 | 1 \$2 | \$210,000 1 | 1 \$3,091,796 | 3 | | \$238,000 | 2 | \$1,243,456 | _ | \$9,243,356 |
| SER SER | | | | 35/0,100 | 7 | | | | | \$125,000 | | | | 001,0804 |
| SELECTION OF THE PROPERTY OF T | | | | 32,233,344 | 28.0 | | | 7 | | \$125,000 | | 900 000 10 | - | #C, CLO C19 |
| ects | 8 | | | 24711747 | 3 \$1,5. | | 1 \$7,942,183 | 0 | | \$108,000 | 7 | \$1,090,998 | _ | 513,973,297 |
| st3: | 00 | 63 000 000 | - | \$100,000 | 1 6177 | 2954,595 2 | 61 7/13 658 | - | | \$210,000 | 7 6 | | | \$1,104,595 |
| eelts | 000 | 000,000,00 | • | 9100,000 | 2776 | | | | | \$347.500 | 7 6 | | | \$0.27,122,00 |
| etts | | | | \$330.790 | 1 \$1.05 | \$1.050,000 | \$1,485,000 | 7 7 | | \$118.000 | | | | \$11.345.785 |
| setts | | \$318,000 | 2 | \$759,000 | 2 \$8 | \$87,500 | 1 \$2,800,000 | 3 | | \$225,700 | 2 | | | \$4,190,200 |
| Setts | | \$5,348,810 | - | \$195,000 | 1 \$55 | | 9 \$3,375,000 | 3 | | \$177,667 | 2 | | | 116,539,68 |
| | | | | | \$21 | \$210,000 3 | 3 \$2,282,750 | - | | \$116,667 | - | | | \$2,609,417 |
| | | | | \$600,000 | 1 \$50 | | \$3,000,000 | - | | \$116,667 | - | \$1,027,467 | | \$5,634,700 |
| Michigan | | | | \$40,000 | 1 \$72 | | | 3 | | \$242,000 | 3 | \$1,075,632 | | \$6,996,257 |
| Mimesota | | | | \$212,858 | 2 \$1,20 | | | 2 | | \$160,373 | _ | | | \$6,273,843 |
| Mississippi | | \$1,000,000 | | \$1,583,391 | 2 \$8 | \$842,000 | | 2 | | \$118,000 | | 61.0001 | - | \$6,914,066 |
| Missouri | | 000'068 | - | 046,677,24 | 7,76 2 | 07 00000 | 7 | 7 . | | C70°C17¢ | 7 - | \$1,128,913 | - | 98,040,004 |
| Montana Nebrasha | | | | 3380,390 | 8,16 2 | 7 000,077 | 3480,000 | - (| | \$140,000 | | | | \$2,821,290 |
| Nevada | | | | \$80.000 | 1 38 | \$80,000 | Con fronting | , | | \$125.000 | | | | \$285.000 |
| New Hampshire | | | | | \$28 | \$280,000 | | | | | | | | \$280,000 |
| New Jersey | | | | | S | \$70,000 | 1 \$4,416,805 | 2 | | \$116,667 | _ | | | \$4,603,472 |
| New Mexico \$1,000,300 | _ | | | \$1,100,000 | 3 \$7 | \$70,000 | 1 \$3,100,000 | 3 | | \$225,700 | 2 | | | \$5,496,000 |
| New York | | | | | \$7. | | | 3 | | \$333,334 | 3 | \$989,488 | - | \$5,749,342 |
| North Carolina | | \$2,031,480 | | \$70,000 | 2 \$1,30 | | \$8,842,975 | 2 | | \$354,000 | . 3 | | | \$12,658,491 |
| Dakota | , | | | | 5,13 | 01 000,028,118 | | | | \$100,000 | | | | \$1,685,000 |
| 32,40,300 | 2 | | | \$377.10A | 1 613 | \$70,000 | 3938,883 | | | 077977 | n - | | | 00,734,890 |
| Ordania | | | | \$211,10 1 | \$182 | | | 7 (| | \$718.075 | | | | \$6177 539 |
| Pennsylvania \$5.506,758 | 3 | | | | \$45 | | | - | | \$116,667 | | \$1.155.374 | - | \$7,423,799 |
| Puerto Rico | | \$19,948,890 | 6 | | | | | | | \$116,667 | - | | | \$20,065,557 |
| Rhode Island | | | | | | | \$1,661,500 | - | | | | | | \$1,661,500 |
| South Carolina | | \$1,992,940 | 2 | \$3,000,000 | _ | | \$2,380,000 | 2 | | \$118,000 | _ | | | \$7,490,940 |
| 23 | | | | \$686,586 | 1 \$6 | _ | | | | \$145,000 | - | | | \$2,447,586 |
| Termessee \$1,500,000 | - | | | \$190,916 | 1 \$1,4 | | | 3 | | \$236,000 | 2 | | | \$7,268,916 |
| Texas | | \$33,830,000 | J4 | \$2,490,000 | 6 \$4,30 | \$4,300,000 21 | | 9 | | \$413,550 | 4 - | \$1,145,078 | _ | \$49,128,628 |
| Utah | | | | \$8757.470 | 250 | \$490,000 | 77,008,42/ | 7 | | \$143,000 | | | | \$3,576,475 |
| Vírgin Islands | | \$304,000 | - | 021,2010 | 7 | | | | | oporore. | | | | \$304,000 |
| Virginia | | | | | 370 | \$700,000 10 | \$3,150,000 | | | \$116,663 | - | | | \$3,966,663 |
| Washington \$300,000 | | \$7,110,012 | | \$30,000 | 1 \$1,00 | | | | | \$200,000 | 2 | \$1,286,622 | | \$9,989,634 |
| West Virginia \$5,784,200 | 80 | \$1,704,000 | 1 | \$1,212,000 | 1 \$80 | \$800,000 | 1 \$3,814,435 | 2 | | \$116,667 | - | | | \$13,431,302 |
| | | \$3,677,920 | 1 | | 365 | \$ 088,630 | \$3,000,000 | - | | \$230,000 | 2 | | | \$7,567,800 |
| Wyoming \$2,258,559 | | 2021320019 | 5 | 200 350 036 | \$40,00 | \$40,000 1 | 0117007010 | 8 | 000 000 10 | 4000000 | 5 | 0000000000 | : | \$2,298,559 |

| Summary of EDA FY States/Territories | Award # | Applicant | City | Program Category | Total E | DA S |
|---|--|--|-----------------------------|----------------------------------|----------------|-------------------------|
| Alabama | 40107248 | JC Calhoun State Community College | Tanner | Public Works | \$ | 1,535,000 |
| Mabama | 40107272 | City of Brewton | Brewton | Public Works | S | 2,800,000 |
| Jabama | 40107272 | Wallace State Community College - Hanceville | Hanceville | Public Works | S | 2,000,000 |
| | | | | | | |
| Jabama | 40107299 | City of Talladega | Talladega | Public Works | S | 459,55 |
| Mabama | 4790714301 | Mobile Area Chamber of Commerce Foundation, Inc. | Mobile | Disaster Relief | S | 1,531,340 |
| Jabama | 4790715701 | Industrial Development Board of the City of Daphne | Daphne | Disaster Relief | \$ | 1,539,50 |
| Mabama | ED17ATL3030030 | Auburn University | Auburn | Technical Assistance | S | 118,00 |
| Mabama | ED18ATL3020010 | West Alabama Regional Commission | Northport | Planning | \$ | 210,00 |
| Alabama | ED18ATL3020011 | Top of Alabama Regional Council of Government | Huntsville | Planning | \$ | 210,00 |
| Alabama | ED18ATL3020012 | South Alabama Regional Planning Commission | Mobile | Planning | S | 210,00 |
| Alabama | ED18ATL3020021 | East Alabama Regional Planning & Development Commission | Anniston | Planning | S | 210,00 |
| Alabama | ED18ATL3020024 | North Central Alabama Regional Council of Government | Decatur | Planning | s | 210,00 |
| Alaska | 70107438 | Organized Village of Kake | Kake | Public Works | S | 1,800,00 |
| | | | | | s | |
| Alaska | 70107452 | City of Chevak | Chevak | Public Works | | 562,57 |
| Alaska | 77907433 | University of Alaska Anchorage | Anchorage | Economic Adjustment Assistance | S | 120,00 |
| Alaska | 77907443 | Bering Sea Fishermen Association | Anchorage | Economic Adjustment Assistance | \$ | 391,22 |
| Alaska | ED17SEA3020004 | Central Council Tlingit And Haida Indian | Juneau | Planning | \$ | 195,00 |
| Alaska | ED17SEA3020044 | Kenai Peninsula Borough Economic Development District | Kenai | Planning | \$ | 225,00 |
| Alaska | ED17SEA3020053 | Southwest Alaska Municipal Conference | Anchorage | Planning | \$ | 225,00 |
| Alaska | ED17SEA3020066 | Prince William Sound Economic Development District | Anchorage | Planning | \$ | 70,00 |
| Alaska | ED17SEA3020067 | The Southeast Conference | Juneau | Planning | S | 210,00 |
| Alaska | ED17SEA3020069 | Association of Village Council Presidents, Inc | Bethel | Planning | s | 210,00 |
| Alaska | ED17SEA3020070 | Kodiak Area Native Association | Kodiak | Planning | s | 150,00 |
| | | | | | | |
| Alaska | ED17SEA3020079 | Dena' Nena' Henash | Fairbanks | Planning | S | 180,00 |
| Alaska | ED17SEA3020080 | Bristol Bay Native Association, Inc. | Dillingham | Planning | S | 180,00 |
| Alaska | ED17SEA3030035 | University of Alaska Anchorage | Anchorage | Technical Assistance | \$ | 150,00 |
| Alaska | ED18SEA3020009 | Native Village of Barrow Inupiat Traditional Government | Barrow | Planning | S | 180,00 |
| Alaska | ED18SEA3020012 | Borough of Northwest Arctic | Kotzebue | Planning | \$ | 60,00 |
| Arizona | 7010715201 | Chicanos Por La Causa, Inc. | Phoenix | Public Works | S | 808,66 |
| Arizona | 70107457 | Chinle Chapter Government | Chinle | Public Works | s | 250,00 |
| Arizona | 77907460 | Hopi Tribe Economic Development Corporation | Flagstaff | Assistance to Coal Communities | S | 339,57 |
| Arizona | | | | | S | |
| | ED17SEA3020054 | Central Arizona Association of Governments | Apache Junction | Planning | | 70,000 |
| Arizona | ED17SEA3020059 | Northern Arizona Council of Governments | Flagstaff | Planning | S | 75,000 |
| Arizona | ED17SEA3020060 | Southeastern Arizona Governments Organization Inc | Bisbee | Planning | \$ | 75,000 |
| Arizona | ED17SEA3020061 | Hopi Tribe | Kykotsmovi Village | Planning | \$ | 180,000 |
| Arizona | ED17SEA3030024 | Northern Arizona University | Flagstaff | Technical Assistance | \$ | 100,80 |
| Arizona | ED18SEA3020006 | Inter Tribal Council of Arizona, Inc. | Phoenix | Planning | S | 240,000 |
| Arizona | ED18SEA3020010 | Western Arizona Economic Development District, Inc. | Yuma | Planning | S | 70,000 |
| Arkansas | 80105217 | City of Fort Smith | Fort Smith | Public Works | S | 800,000 |
| Arkansas | 80105225 | Stone County | Mountain View | Public Works | s | 1,000,000 |
| | | | | | | |
| Arkansas | 80105264 | City of North Little Rock | North Little Rock | Public Works | \$ | 869,964 |
| Arkansas | 80105266 | Cleveland County | Rison | Public Works | \$ | 660,000 |
| Arkansas | 87905273 | University of Arkansas World Trade Center AR | Fayetteville | Disaster Relief | \$ | 592,357 |
| Arkansas | ED18AUS3030027 | University of Arkansas System | Little Rock | Technical Assistance | \$ | 102,100 |
| Arkansas | ED18AUS3030028 | University of Arkansas System | Little Rock | Technical Assistance | \$ | 112,850 |
| Arkansas | ED18AUS3030029 | Arkansas State University | Jonesboro | Technical Assistance | \$ | 112,850 |
| California | 47907227 | Los Angeles Operation Hope | Los Angeles | Economic Adjustment Assistance | S | 750,005 |
| California | 7010727501 | City of Willows | Willows | Public Works | s | |
| | | | | | | 1,218,304 |
| California | 70107415 | San Manuel Band of Mission Indians | Highland | Public Works | \$ | 2,964,360 |
| California | 70107441 | Bishop Paiute Tribe | Bishop | Public Works | \$ | 2,116,710 |
| California | 70107442 | San Diego Electrical Training Trust | San Diego | Public Works | \$ | 3,000,000 |
| California | 70107451 | Peralta Community College District | Oakland | Public Works | \$ | 3,000,000 |
| California | 70107461 | City of Perris | Perris | Public Works | \$ | 5,510,964 |
| California | 77907431 | The California State University, Chico Research Foundation | Chico | Economic Adjustment Assistance | \$ | 493,69 |
| California | 77907432 | Renaissance Entrepreneurship Center | San Francisco | Economic Adjustment Assistance | S | 300,000 |
| California | | Los Angeles Biomedical Research Institute at Harbor-UCLA Medical Center | | | s | |
| | 77907440 | | Torrance | Economic Adjustment Assistance | | 788,774 |
| California | 77907444 | County of Imperial | El Centro | Economic Adjustment Assistance | \$ | 1,267,563 |
| California | 77907447 | Economic Vitality Corporation of San Luis Obispo County | San Luis Obispo | Disaster Relief | S | 200,000 |
| California | 77907449 | Cedars-Sinai Medical Center | Los Angeles | Economic Adjustment Assistance | S | 2,030,000 |
| California | ED17SEA3020007 | Superior California Economic Development, Inc. | Redding | Planning | \$ | 75,000 |
| California | ED17SEA3020028 | Karuk Community Development Corporation | Happy Camp | Planning | S | 165,000 |
| California | ED17SEA3020039 | The Yuba-Sutter Economic Development Corporation | Yuba City | Planning | S | 80,000 |
| California | ED17SEA3020046 | 3Core, Inc. | Chico | Planning | s | 75,000 |
| California | ED17SEA3020050 | Sierra Business Council | Truckee | Planning | s | 75,000 |
| California | ED17SEA3020055 | Sonoma Mendocino Economic Development District | Santa Rosa | Planning | S | 70,000 |
| | | | | | | |
| California | ED17SEA3030036 | The California State University, Chico Research Foundation | Chico | Technical Assistance | \$ | 158,971 |
| California | ED18HDQ3130011 | University of Southern California | Los Angeles | Trade Adjustment Assistance | \$ | 1,373,911 |
| California | ED18SEA3020011 | County of Imperial | El Centro | Planning | \$ | 70,000 |
| California | ED18SEA3020013 | City of Crescent City | Crescent City | Planning | S | 40,000 |
| California | ED18SEA3020016 | Valley Vision, Inc. | Sacramento | Planning | S | 82,165 |
| California | ED18SEA3030003 | Elk Valley Rancheria | Crescent City | Technical Assistance | S | 56,235 |
| California | ED18SEA3030004 | County of Contra Costa | Martinez | Technical Assistance | s | 37,500 |
| California | ED18SEA3030005 | City of Manifee | Sun City | Planning | S | 50,000 |
| | | | | | | |
| Colorado | 5690580501 | Region 9 Economic Development District of Southwest Colorado | Durango | Economic Adjustment Assistance | S | 51,300 |
| Colorado | 57905900 | Telluride Foundation | Telluride | Assistance to Coal Communities | \$ | 844,94 |
| Colorado | ED16DEN3020020 | NWCCOG - Economic Development District | Silverthorne | Planning | \$ | 70,000 |
| Colorado | ED16DEN3020023 | San Luis Valley Development Resources Group | Alamosa | Planning | \$ | 70,00 |
| Colorado | ED16DEN3020032 | Southern Colorado Economic Development District, Inc. | Pueblo | Planning | S | 70,00 |
| Colorado | ED16DEN3020058 | Region 9 Economic Development District of Southwest Colorado, Inc. | Durango | Planning | S | 70,00 |
| Colorado | ED16DEN3020079 | Region 10 League For Economic Assistance And Planning, Inc. | Montrose | Planning | s | 70,00 |
| | | | | | | |
| | ED16DEN3020082 | East Central Council of Governments | Stratton | Planning | S | 70,00 |
| Colorado | ED18DEN3020036 | Southern Ute Indian Tribe | Ignacio | Planning | \$ | 51,00 |
| Colorado | | The Regents of The University of Colorado | Boulder | Trade Adjustment Assistance | \$ | 1,483,05 |
| Colorado | ED18HDQ3130007 | | - | Technical Assistance | S | 116,66 |
| Colorado Colorado Colorado Connecticut | ED18HDQ3130007 ED16PHI3030069 | University of Connecticut | Storrs | 1 centical Assistance | | 110,00 |
| Colorado Colorado Connecticut | ED16PHI3030069 | | | | | |
| Colorado Colorado Connecticut Connecticut | ED16PHI3030069 ED17PHI3020007 | Northwest Hills Council of Governments | Goshen | Planning | S | 20,00 |
| Colorado Colorado Connecticut Connecticut Connecticut | ED16PHI3030069 ED17PHI3020007 ED17PHI3030012 | Northwest Hills Council of Governments Southeastern Connecticut Enterprise Region Corp | Goshen Groton | Planning Planning | \$ \$ | 20,00 70,00 |
| Colorado Colorado Connecticut Connecticut Connecticut Connecticut Connecticut | ED16PHI3030069 ED17PHI3020007 ED17PHI3030012 ED17PHI3030013 | Northwest Hills Council of Governments Southeastern Connecticut Enterprise Region Corp Shelton Economic Development Corporation | Goshen Groton Shelton | Planning Planning Planning | \$ \$ \$ | 20,00 70,00 70,00 |
| Colorado Colorado Connecticut Connecticut Connecticut | ED16PHI3030069 ED17PHI3020007 ED17PHI3030012 | Northwest Hills Council of Governments Southeastern Connecticut Enterprise Region Corp | Goshen Groton | Planning Planning | \$ \$ | 20,00 |

| District of Columbia District of Columbia | 66906122 ED16HDQ3030042 | Pan American Development Foundation Smart Growth America | Washington Washington | Economic Adjustment Assistance Technical Assistance | S | 600,00 264,00 |
|---|--|--|----------------------------|---|----|------------------|
| District of Columbia | ED18DEN3030018 | National Association of Development Organizations Research Foundation | Washington | Technical Assistance Technical Assistance | S | 83,97 |
| District of Columbia | ED18HDQ3030014 | Smartpower, Inc. | Washington | Technical Assistance | s | 475,56 |
| istrict of Columbia | ED18HDQ3120012 | The Urban Institute | Washington | Research and Evaluation | s | 1,098,99 |
| istrict of Columbia | ED18PHI3030008 | Coalition For Nonprofit Housing And Economic Development | Washington | Technical Assistance | S | 75,00 |
| orida | 40107242 | Embry-Riddle Aeronautical University, Inc. | Daytona Beach | Public Works | S | 1,000,00 |
| orida | 46907251 | Tampa Bay Regional Planning Council | Pinellas Park | Economic Adjustment Assistance | S | 168,00 |
| orida | 46907252 | Southwest Florida Regional Planning Council | Fort Myers | Economic Adjustment Assistance | S | 200,00 |
| lorida | 46907253 | Central Florida Regional Planning | Bartow | Economic Adjustment Assistance | S | 200,00 |
| lorida | 46907254 | East Central Florida Regional Planning Council | Orlando | Economic Adjustment Assistance | S | 174,70 |
| lorida | 46907255 | Northeast Florida Regional Council | Jacksonville | Economic Adjustment Assistance | S | 200,00 |
| lorida | 46907257 | North Central Florida Regional Planning Council | Gainesville | Economic Adjustment Assistance | \$ | 200,00 |
| lorida | 46907290 | City of North Miami | North Miami | Disaster Relief | S | 40,00 |
| lorida | 46907297 | Central Florida Regional Planning | Bartow | Disaster Relief | S | 240,00 |
| lorida | 46907298 | Southwest Florida Regional Planning Council | Fort Myers | Disaster Relief | \$ | 206,54 |
| lorida | 47907265 | Florida Department of Economic Opportunity | Tallahassee | Economic Adjustment Assistance | S | 424,00 |
| lorida | 47907266 | Florida Department of Economic Opportunity | Tallahassee | Economic Adjustment Assistance | \$ | 129,60 |
| lorida | 4790726601 | Florida Department of Economic Opportunity | Tallahassee | Disaster Relief | S | 52,80 |
| lorida | 47907268 | Monroe County | Key West | Economic Adjustment Assistance | S | 200,00 |
| lorida | 47907271 | West Florida Regional Planning Council | Pensacola | Disaster Relief | \$ | 180,00 |
| lorida | 47907306 | Florida Department of Economic Opportunity | Tallahassee | Disaster Relief | S | 32,000,00 |
| lorida | ED17ATL3030031 | Florida A & M University | Tallahassee | Technical Assistance | \$ | 118,00 |
| lorida | ED17ATL3030036 | University of Florida | Gainesville | Technical Assistance | S | 118,00 |
| lorida | ED18ATL3020004 | Central Florida Regional Planning Council | Bartow | Planning | S | 210,00 |
| lorida | ED18ATL3020022 | West Florida Regional Planning Council | Pensacola | Planning | \$ | 210,00 |
| lorida | ED18ATL3020026 | South Florida Regional Planning Council | Hollywood | Planning | S | 210,00 |
| eorgia | 40107225 | Moultrie Colquitt County Development Authority | Moultrie | Public Works | \$ | 1,860,87 |
| eorgia eorgia | 40107249 | City of Chickennya | Forsyth | Public Works | S | 510,79 |
| eorgia eorgia | 40107256 47907228 | City of Chickamauga Central Savannah River Area Regional Commission | Chickamauga Augusta | Public Works Economic Adjustment Assistance | \$ | 720,13 750,00 |
| eorgia eorgia | 47907228 | City of Hinesville Development Authority | Augusta Hinesville | Disaster Relief | S | 750,00 |
| eorgia eorgia | 47907300 | City of Hawkinsville | Hawkinsville | Disaster Relief Disaster Relief | \$ | 1,410,00 |
| eorgia | 47907292 | UA Associates I LLC | Atlanta | Disaster Relief | S | 1,550,10 |
| eorgia | ED17ATL3030028 | Georgia Southern University Research And Service Foundation, Inc. | Statesboro | Technical Assistance | S | 118,00 |
| eorgia | ED17ATL3030029 | Georgia Tech Research Corporation | Atlanta | Technical Assistance Technical Assistance | s | 120,00 |
| ieorgia | ED18ATL3020014 | Coastal Regional Commission | Darien | Planning | S | 210,00 |
| eorgia | ED18HDQ3130008 | Georgia Tech Research Corporation | Atlanta | Trade Adjustment Assistance | S | 1,243,45 |
| lawaii | 77907437 | Hawaii Pacific University | Waimanalo | Economic Adjustment Assistance | S | 166,10 |
| lawaii | 77907445 | University of Hawaii Systems | Honolulu | Economic Adjustment Assistance | S | 210,00 |
| awaii | ED17SEA3030023 | University of Hawaii Systems | Honolulu | Technical Assistance | S | 125,00 |
| awaii | ED18SEA3020014 | Pacific Basin Development Council | Honolulu | Planning | S | 85,00 |
| aho | 7010693201 | East Central Idaho Planning and Development Association, Inc. | Rexburg | Public Works | S | 789,00 |
| aho | 70107454 | Idaho Rural Water Association | Boise | Public Works | S | 1,447,20 |
| laho | 77907434 | Clearwater Economic Development Association | Lewiston | Economic Adjustment Assistance | S | 50,00 |
| laho | 77907448 | Independent School District No. 1 of Nez Perce County, Idaho | Lewiston | Economic Adjustment Assistance | S | 661,94 |
| laho | 77907450 | Lewis-Clark State College | Lewiston | Economic Adjustment Assistance | S | 1,521,40 |
| iaho | ED17SEA3020020 | Southeast Idaho Council of Governments, Inc. | Pocatello | Planning | \$ | 75,00 |
| laho | ED17SEA3020025 | Region IV Development Association Inc | Twin Falls | Planning | \$ | 75,00 |
| laho | ED17SEA3020030 | The Coeur D'alene Tribe | Plummer | Planning | S | 195,00 |
| iaho | ED17SEA3020031 | Clearwater Economic Development Association, Inc. | Lewiston | Planning | S | 75,00 |
| laho | ED17SEA3020033 | East-Central Idaho Planning & Development Association, Inc | Rexburg | Planning | S | 75,00 |
| iaho | ED17SEA3020037 | Panhandle Area Council Inc. | Hayden | Planning | S | 70,00 |
| laho | ED17SEA3020062 | Nez Perce Tribe | Lapwai | Planning | \$ | 180,00 |
| laho | ED17SEA3030026 | Boise State University | Boise | Technical Assistance | S | 125,00 |
| aho | ED18SEA3020008 | Shoshone-Bannock Tribes of The Fort Hall Reservation of Idaho | Fort Hall | Planning | \$ | 180,0 |
| inois | 60106096 | Greenville College | Greenville | Public Works | S | 999,9 |
| inois | 60106101 | Taylorville Development Association | Taylorville | Public Works | S | 537,2 |
| inois | 60106103 | City of Carmi | Carmi | Public Works | \$ | 512,6 |
| inois | 60106106 | City of Waukegan | Waukegan | Public Works | S | 2,142,2 |
| inois | 60106110 | Southern Illinois Airport Authority | Carbondale | Public Works | S | 3,750,0 |
| inois | 67906097 | Prairie State College | Chicago Heights | Economic Adjustment Assistance | S | 938,4 |
| inois | 67906108 | America's Central Port District | Granite City | Economic Adjustment Assistance | S | 2,272,8 |
| inois | 67906113 | Illinois Eastern Community Colleges District 529 | Olney | Economic Adjustment Assistance | \$ | 300,00 |
| linois | ED16CHI3030029 | University of Illinois | Chicago | Technical Assistance | S | 54,00 |
| linois | ED16CHI3030031 | University of Illinois | Urbana | Technical Assistance | \$ | 54,00 |
| inois | ED17CHI3020010 | South Central Illinois Regional Planning & Development Commission | Salem | Planning | \$ | 70,00 |
| inois inois | ED18CHI3020004 | Southern Five Regional Planning District & Development Commission | Ullin Rock Falls | Planning | \$ | 210,0 |
| inois inois | ED18CHI3020006 | Blackhawk Hills Resource Conservation & Development Greater Wabash Regional Planning Commission | Rock Falls Albion | Planning Planning | \$ | 70,00 210,00 |
| inois | ED18CHI3020007 ED18CHI3020009 | Southeastern Illinois Regional Planning Commission Southeastern Illinois Regional Planning & Development Commission | Albion Harrisburg | Planning | \$ | 210,0 |
| inois | ED18CHI3020014 | Southwestern Illinois Metropolitan & Regional Planning Commission | Fairview Heights | Planning | \$ | 210,0 |
| nois | ED18CHI3020014 ED18CHI3020016 | North Central Illinois Council of Governments | Ottawa | Planning | S | 70,0 |
| inois | ED18CHI3020019 | Western Illinois Regional Council | Macomb | Planning | \$ | 70,0 |
| inois | ED18CHI3020019 | Two Rivers Regional Council of Public officials | Quincy | Planning | S | 70,0 |
| inois | ED18CHI3020027 | The Greater Peoria Area Economic Development Council | Peoria | Planning | \$ | 70,0 |
| nois | ED18CHI3020027 | Chicago Southland Economic Development Corporatio | Hazel Crest | Planning | S | 60,7 |
| nois | ED18HDQ3130003 | Applied Strategies International Ltd. | Chicago | Trade Adjustment Assistance | S | 1,090,9 |
| diana | ED16CHI3030033 | Purdue University | West Lafayette | Technical Assistance | S | 1,090,9 |
| diana | ED18CHI3020012 | Michiana Area Council of Governments | South Bend | Planning | S | 70,0 |
| diana | ED18CHI3030024 | Southern Indiana Development Commission | Loogootee | Technical Assistance | S | 50,0 |
| nana tiana | ED18CHI3030024 ED18CHI3030030 | Ball State University | Muncie | Planning | \$ | 884,3 |
| wa | 50105898 | Iowa State University Research Park | Ames | Public Works | S | 1,743,5 |
| wa wa | 56905906 | City of Marshalltown | Marshalltown | Economic Adjustment Assistance | S | 1,743,5 |
| wa wa | 57905903 | City of Marshautown City of Peotsa | Peosta | Disaster Relief | \$ | 3,000,0 |
| | | | | | S | |
| | ED16DEN3020001 | East Central Intergovernment Association | Dubuque Marshalltown | Planning | \$ | 70,0 |
| | ED16DEN3020007 | Region 6 Planning Commission | Marshalltown | Planning | | 70,0 |
| wa | | Southern Iowa Council of Governments, Inc | Creston | Planning Planning | \$ | 70,0 |
| wa wa | ED16DEN3020045 | | | | \$ | 70,0 |
| wa wa wa | ED16DEN3020049 | Mid Iowa Development Association Council of Governments | Fort Dodge | | | |
| wa wa wa wa | ED16DEN3020049 ED16DEN3020054 | East Central Iowa Council of Governments | Cedar Rapids | Planning | S | 70,0 |
| wa wa wa wa wa | ED16DEN3020049 ED16DEN3020054 ED16DEN3020055 | East Central Iowa Council of Governments North Iowa Area Council of Governments | Cedar Rapids Mason City | Planning Planning | S | 70,0 70,0 |
| wa wa wa wa | ED16DEN3020049 ED16DEN3020054 | East Central Iowa Council of Governments | Cedar Rapids | Planning | | 70,0 |

| Iowa | ED16DEN3020061 | Upper Explorerland Regional Planning Commission | Postville | Planning | S | 70,000 |
|---|--|--|---|--|----------------------|---|
| Iowa | ED16DEN3020067 | Area 15 Regional Planning Commission | Ottumwa | Planning | s | 70,000 |
| Iowa | ED16DEN3020070 | Iowa Northland Regional Council of Governments | Waterloo | Planning | \$ | 70,000 |
| Iowa | ED16DEN3020071 | Southeast Iowa Regional Planning Commission | West Burlington | Planning | \$ | 70,000 |
| Iowa | ED18DEN3020001 | Upper Explorerland Regional Planning Commission | Postville | Planning | S | 40,000 |
| Iowa Iowa | ED18DEN3020004 ED18DEN3020005 | East Central Intergovernment Association Siouxland Interstate Metropolitan Planning Council | Dubuque Sioux City | Planning Planning | \$ | 40,000 25,000 |
| Iowa | ED18DEN3020009 | Southwest Iowa Planning Council | Atlantic | Planning | s | 210,000 |
| Iowa | ED18DEN3030019 | Iowa State University of Science And Technology | Ames | Technical Assistance | \$ | 138,000 |
| Iowa | ED18DEN3030020 | University of Northern Iowa | Cedar Falls | Technical Assistance | \$ | 131,000 |
| Kansas | 50105884 | City of Emporia | Emporia | Public Works | S | 1,341,000 |
| Kansas Kansas | 50105885 ED16DEN3020009 | City of Sterling Great Plains Development | Sterling Dodge City | Public Works Planning | \$ | 247,609 70,000 |
| Kansas | ED16DEN3020009 | Northwest Kansas Planning & Development Commission | Hill City | Planning | s | 70,000 |
| Kansas | ED16DEN3020019 | South Central Kansas Economic Development District, Inc. | Bel Aire | Planning | S | 70,000 |
| Kansas | ED16DEN3020043 | North Central Regional Planning Commission | Beloit | Planning | \$ | 70,000 |
| Kansas | ED16DEN3020068 | Southeast Kansas Regional Planning Commission | Chanute | Planning | \$ | 70,000 |
| Kansas | ED16DEN3020092 | Flint Hills Regional Council, Inc. | Fort Riley | Planning | S | 70,000 |
| Kansas Kansas | ED18DEN3020002 | North Central Regional Planning Commission Pittsburg State University | Beloit | Planning Technical Assistance | \$ | 25,000 40,000 |
| Kansas | ED18DEN3030003 ED18DEN3030026 | Kansas State University | Pittsburg Manhattan | Technical Assistance | \$ | 162,500 |
| Kansas | ED18DEN3030031 | University of Kansas Center For Research, Inc. | Lawrence | Technical Assistance | s | 140,000 |
| Kentucky | 40107240 | Simpson County Water District | Franklin | Public Works | \$ | 665,000 |
| Kentucky | 40107303 | City of Carrollton | Carrollton | Public Works | \$ | 820,000 |
| Kentucky | 46907259 | Perry County Fiscal Court | Hazard | Assistance to Coal Communities | \$ | 60,000 |
| Kentucky | 46907280 | Pike County Fiscal Court | Pikeville | Assistance to Coal Communities | \$ | 59,500 |
| Kentucky Kentucky | 46907301 4790709802 | FIVCO Area Development District WestCare Kentucky, Inc. | Grayson Ashcamp | Assistance to Coal Communities Economic Adjustment Assistance | \$ | 50,000 330,790 |
| Kentucky | 47907247 | Henderson County Fiscal Court | Henderson | Assistance to Coal Communities | s | 990,700 |
| Kentucky | 47907258 | City of Jackson | Jackson | Assistance to Coal Communities | S | 1,156,419 |
| Kentucky | 47907273 | Kentucky Community and Technical College System | Versailles | Assistance to Coal Communities | \$ | 2,561,376 |
| Kentucky | 47907293 | McCreary County Heritage Foundation, Inc. | Stearns | Assistance to Coal Communities | \$ | 2,000,000 |
| Kentucky | 47907302 | City of Hazard | Hazard | Assistance to Coal Communities | \$ | 1,484,000 |
| Kentucky Kentucky | ED17ATL3030032 ED18ATL3020027 | University of Kentucky Commonwealth of Kentucky - Department For Local Government | Lexington | Technical Assistance | \$ | 118,000 |
| Louisiana | 80105231 | Louisiana State University | Frankfort Baton Rouge | Planning Public Works | S | 1,050,000 |
| Louisiana | 80105240 | West St Mary Parish Port Harbor and Terminal District | Franklin | Public Works Public Works | \$ | 1,300,000 |
| Louisiana | 80105246 | Central Louisiana Economic Development Alliance | Alexandria | Public Works | s | 400,000 |
| Louisiana | 86905253 | Biomedical Research Foundation of NW Louisiana | Shreveport | Economic Adjustment Assistance | \$ | 600,000 |
| Louisiana | 87905245 | Imperial Calcasieu Regional Planning & Development Commission | Lake Charles | Disaster Relief | \$ | 159,000 |
| Louisiana | 87905261 | Regional Planning Commission | New Orleans | Economic Adjustment Assistance | \$ | 159,000 |
| Louisiana | 87905269 | South Central Planning and Development Commission, Inc. | Houma Lafayette | Disaster Relief Planning | \$ | 159,000 87,500 |
| Louisiana Louisiana | ED18AUS3020003 ED18AUS3030030 | Acadiana Planning Commission, Inc. University of Louisiana At Lafayette | Lafayette | Technical Assistance | \$ | 112,850 |
| Louisiana | ED18AUS3030031 | Southern University And Agricultural & Mechanical College System | Baton Rouge | Technical Assistance | s | 112,850 |
| Maine | 10114790 | Town of Hartland | Hartland | Public Works | \$ | 1,930,000 |
| Maine | 10114799 | Midcoast Regional Redevelopment Authority | Brunswick | Public Works | \$ | 615,000 |
| Maine | 10114806 | City of Rockland | Rockland | Public Works | \$ | 830,000 |
| Maine | 17914811 | Northern Maine Development Commission | Caribou | Economic Adjustment Assistance | \$ | 195,000 |
| Maine Maine | 17914834 ED16PHI3020022 | Our Katahdin Androscoggin Valley Council of Governments | Millinocket Auburn | Disaster Relief Planning | \$ | 5,348,810 70,000 |
| Maine | ED16PHI3020022 | Northern Maine Development Commission, Inc | Caribou | Planning | S | 70,000 |
| Maine | ED16PHI3020029 | Kennebec Valley Council of Governments | Fairfield | Planning | s | 70,000 |
| Maine | ED16PHI3020030 | Eastern Maine Development Corporation | Bangor | Planning | \$ | 70,000 |
| Maine | ED16PHI3020066 | Penobscot Indian Nation | Indian Island | Planning | \$ | 44,500 |
| Maine | ED16PHI3020076 | Greater Portland Council of Governments | Portland | Planning | \$ | 70,000 |
| Maine | ED16PHI3020077 | Southern Maine Planning And Development Commission (Smpdc) | Saco | Planning | \$ | 70,000 |
| Maine Maine | ED16PHI3020078 ED16PHI3030070 | Midcoast Economic Development District University of Maine System | Damariscotta Portland | Planning Technical Assistance | \$ | 70,000 116,667 |
| Maine | ED18PHI3020004 | Engine Propelling The Creative Community | Biddeford | Planning | s | 25,000 |
| Maine | ED18PHI3030003 | Kennebec Valley Council of Governments | Fairfield | Technical Assistance | \$ | 61,000 |
| Maryland | 10114817 | Town of Easton | Easton | Public Works | \$ | 2,282,750 |
| Maryland | ED16PHI3020007 | Tri County Council For Western Maryland Inc | Frostburg | Planning | \$ | 70,000 |
| Maryland | ED16PHI3020037 | Tri-County Council For The Lower Eastern Shore of Maryland | Salisbury | Planning | \$ | 70,000 |
| Maryland | ED16PHI3020038 | Mid Shore Regional Council University of Maryland | Easton College Park | Planning Technical Assistance | \$ | 70,000 |
| Maryland Massachusetts | ED16PHI3030075 10114797 | City of Chelsea | College Park Chelsea | Technical Assistance Public Works | S | 116,667 3,000,000 |
| Massachusetts | 17914813 | University of Massachusetts Dartmouth | North Dartmouth | Economic Adjustment Assistance | s | 600,000 |
| Massachusetts | 17914825 | Town of Somerset | Somerset | Assistance to Coal Communities | \$ | 330,566 |
| Massachusetts | ED16PHI3020008 | Southeastern Regional Planning & Economic Development District | Taunton | Planning | \$ | 70,000 |
| Massachusetts | ED16PHI3020021 | Old Colony Planning Council | Brockton | Planning | \$ | 70,000 |
| Massachusetts | ED16PHI3020034 | Montachusett Regional Planning Commission | Leominster | Planning | \$ | 70,000 |
| Massachusetts Massachusetts | ED16PHI3020057 ED16PHI3020059 | Franklin Regional Council of Governments Metropolitan Area Planning Council | Greenfield Boston | Planning Planning | \$ | 70,000 70,000 |
| Massachusetts | ED16PHI3020061 | Pioneer Valley Planning Commission | Springfield | Planning | s | 70,000 |
| Massachusetts | ED16PHI3020062 | Merrimack Valley Planning Commission | Haverhill | Planning | S | 70,000 |
| Massachusetts | ED16PHI3030067 | Becker College | Worcester | Technical Assistance | \$ | 116,667 |
| Massachusetts | ED18HDQ3130001 | New England Trade Adjustment Assistance Center, Inc. | North Billerica | Trade Adjustment Assistance | \$ | 1,027,467 |
| Massachusetts | ED18PHI3020012 | County of Barnstable | Barnstable | Planning | \$ | 70,000 |
| Michigan Michigan | 60106100 60106102 | City of Coopersville Saginaw County Road Commission | Coopersville Saginaw | Public Works Public Works | \$ | 2,167,200 2,000,000 |
| Michigan Michigan | 60106102 | City of Fremont | Fremont | Public Works Public Works | \$ | 738,425 |
| Michigan | 66906099 | City of Luna Pier | Luna Pier | Economic Adjustment Assistance | \$ | 40,000 |
| Michigan | ED16CHI3030032 | Regents of The University of Michigan | Ann Arbor | Technical Assistance | \$ | 80,000 |
| Michigan | ED16CHI3030037 | Michigan State University | East Lansing | Technical Assistance | \$ | 150,000 |
| Michigan | ED18CHI3020003 | Western Upper Peninsula Planning & Development Region Commission | Hancock | Planning | s | 210,000 |
| Michigan | ED18CHI3020011 | Northwest Michigan Council of Governments | Traverse City Sault Sainte Marie | Planning | \$ | 210,000 |
| Michigan Michigan | ED18CHI3020013 ED18CHI3020020 | Inter-Tribal Council of Michigan, Inc Region II Planning Commission | Jackson | Planning Planning | \$ | 153,000 35,000 |
| Michigan | ED18CHI3020020 | Southeast Michigan Community Alliance, Inc. | Taylor | Planning | \$ | 50,000 |
| | ED18CHI3030025 | Southwestern Michigan Commission | Benton Harbor | Technical Assistance | \$ | 12,000 |
| Michigan | | | Sault Sainte Marie | Planning | \$ | 75,000 |
| Michigan Michigan | ED18CHI3030031 | Eastern Upper Peninsula Intermediate School District | outin outine mane | | | |
| Michigan Michigan | ED18CHI3030031 ED18HDQ3130005 | Regents of The University of Michigan | Ann Arbor | Trade Adjustment Assistance | \$ | 1,075,632 |
| Michigan Michigan Minnesota | ED18CHI3030031 ED18HDQ3130005 6010607801 | Regents of The University of Michigan Bemidji Regional Airport Authority | Ann Arbor Bemidji | Trade Adjustment Assistance Public Works | \$ | 200,000 |
| Michigan Michigan Minnesota Minnesota | ED18CHI3030031 ED18HDQ3130005 6010607801 60106119 | Regents of The University of Michigan Bemidji Regional Airport Authority Lower Sioux Indian Community | Ann Arbor Bemidji Morton | Trade Adjustment Assistance Public Works Public Works | \$ | 200,000 4,490,615 |
| Michigan Michigan Minnesota Minnesota Minnesota | ED18CHI3030031 ED18HDQ3130005 6010607801 60106119 66906109 | Regents of The University of Michigan Bemidji Regional Airport Authority Lower Stoux Indian Community White Earth Band of Ojibwe Indians | Ann Arbor Bemidji Morton White Earth | Trade Adjustment Assistance Public Works Public Works Economic Adjustment Assistance | \$ \$ \$ | 200,000 4,490,615 100,000 |
| Michigan Michigan Minnesota Minnesota Minnesota Minnesota | ED18CHI3030031 ED18HDQ3130005 6010607801 60106119 66906109 66906121 | Regents of The University of Michigan Bemidij Regional Airport Authority Lower Sioux Indian Community White Earth Band of Ojibwe Indians City of St. Cloud | Ann Arbor Bemidji Morton White Earth St. Cloud | Trade Adjustment Assistance Public Works Public Works Economic Adjustment Assistance Economic Adjustment Assistance | \$ \$ \$ | 200,000 4,490,615 100,000 112,858 |
| Michigan Michigan Minnesota Minnesota Minnesota | ED18CHI3030031 ED18HDQ3130005 6010607801 60106119 66906109 | Regents of The University of Michigan Bemidji Regional Airport Authority Lower Stoux Indian Community White Earth Band of Ojibwe Indians | Ann Arbor Bemidji Morton White Earth | Trade Adjustment Assistance Public Works Public Works Economic Adjustment Assistance | \$ \$ \$ | 200,000 4,490,615 100,000 |
| Michigan Michigan Minnesota Minnesota Minnesota Minnesota Minnesota Minnesota | ED18CHI3030031 ED18HDQ3130005 6010607801 60106119 66906109 66906121 ED16CHI3030035 | Regents of The University of Michigan Berneiß Regional Airport Authority Lower Stoux Indian Community White Earth Band of Opibwe Indians City of St. Cloud Regents of The University of Minnesota | Ann Arbor Bemidji Morton White Earth St. Cloud Minneapolis | Trade Adjustment Assistance Public Works Public Works Economic Adjustment Assistance Economic Adjustment Assistance Technical Assistance | \$ \$ \$ \$ | 200,000 4,490,615 100,000 112,858 160,373 |

| Minnesota | ED18CHI3020015 | Arrowhead Regional Development Commission | Duluth | Planning | \$ 70,000 |
|-------------|----------------|--|-------------------|--------------------------------|-----------------|
| Minnesota | ED18CHI3020017 | West Central Initiative | Fergus Falls | Planning | \$ 210,000 |
| Minnesota | ED18CHI3030032 | Regents of The University of Minnesota | Minneapolis | Planning | \$ 299,997 |
| Mississippi | 40107246 | MS State University Research & Technology Corporation | Starkville | Public Works | \$ 1,815,000 |
| Mississippi | 40107267 | City of Baldwyn | Baldwyn | Public Works | \$ 1,555,675 |
| Mississippi | 47907282 | The University of Mississippi | University | Economic Adjustment Assistance | \$ 83,391 |
| Mississippi | 47907287 | Southern Mississippi Planning and Development District | Gulfport | Disaster Relief | \$ 1,000,000 |
| Mississippi | 47907296 | City of Corinth | Corinth | Economic Adjustment Assistance | \$ 1,500,000 |
| Mississippi | ED16ATL3020002 | Central Mississippi Planning & Development District Inc | Jackson | Planning | \$ 2,000 |
| Mississippi | ED17ATL3030033 | Mississippi State University | Mississippi State | Technical Assistance | \$ 118,000 |
| Mississippi | ED18ATL3020015 | East Central Planning & Development Inc | Newton | Planning | \$ 210,000 |
| Mississippi | ED18ATL3020018 | Golden Triangle Planning & Development District | Starkville | Planning | \$ 210,000 |
| Mississippi | ED18ATL3020023 | Northeast Planning & Development District | Booneville | Planning | \$ 210,000 |
| Mississippi | ED18ATL3020025 | North Central Planning & Development District (Inc) | Winona | Planning | \$ 210,000 |
| Missouri | 50105881 | Cox College | Springfield | Public Works | \$ 2,230,186 |
| Missouri | 50105886 | City of Piedmont | Piedmont | Public Works | \$ 500,000 |
| Missouri | 56905907 | Ozark Foothills Regional Planning Commission | Poplar Bluff | Disaster Relief | \$ 96,000 |
| Missouri | 57905896 | Technology Entrepreneur Center, Inc. | St. Louis | Economic Adjustment Assistance | \$ 500,000 |
| Missouri | 57905904 | City of Potosi | Potosi | Economic Adjustment Assistance | \$ 1,729,940 |
| Missouri | ED16DEN3020005 | Meramec Regional Planning Commission | Saint James | Planning | \$ 70,000 |
| Missouri | ED16DEN3020006 | Southeast Missouri Regional Planning & Economic Development | Perryville | Planning | \$ 70,000 |
| Missouri | ED16DEN3020008 | Bootheel Regional Planning & Economic Development Commission | Dexter | Planning | \$ 70,000 |
| Missouri | ED16DEN3020013 | South Central Ozark Council of Governments | Pomona | Planning | \$ 70,000 |
| Missouri | ED16DEN3020044 | Lake of The Ozarks Council of Local Governments | Camdenton | Planning | \$ 70,000 |
| Missouri | ED16DEN3020046 | Northwest Missouri Regional Council of Governments | Maryville | Planning | \$ 70,000 |
| Missouri | ED16DEN3020047 | Mo-Kan Regional Council | Saint Joseph | Planning | \$ 70,000 |
| Missouri | ED16DEN3020048 | Ozark Foothills Regional Planning Commission | Poplar Bluff | Planning | \$ 70,000 |
| Missouri | ED16DEN3020059 | Kaysinger Basin Regional Planning Commission | Clinton | Planning | \$ 70,000 |
| Missouri | ED16DEN3020062 | Northeast Missouri Regional Planning Commission | Memphis | Planning | \$ 70,000 |
| Missouri | ED16DEN3020064 | Mark Twain Regional Council of Governments | Perry | Planning | \$ 70,000 |
| Missouri | ED16DEN3020066 | Green Hills Regional Planning Commission | Trenton | Planning | \$ 70,000 |
| Missouri | ED16DEN3020069 | Harry S Truman Coordinating Council | Carl Junction | Planning | \$ 70,000 |
| Missouri | ED16DEN3020072 | Boonslick Regional Planning Commission | Warrenton | Planning | \$ 70,000 |
| Missouri | ED18DEN3020008 | Pioneer Trails Regional Planning Commission | Concordia | Planning | \$ 210,000 |
| Missouri | ED18DEN3020010 | Mid-America Regional Council Community Services Corporation | Kansas City | Planning | \$ 210,000 |
| Missouri | ED18DEN3020013 | Mid-Missouri Regional Planning Commission | Ashland | Planning | \$ 210,000 |
| Missouri | ED18DEN3020015 | Southeast Missouri Regional Planning & Economic Development | Perryville | Planning | \$ 210,000 |
| Missouri | ED18DEN3020016 | South Central Ozark Council of Governments | Pomona | Planning | \$ 210,000 |
| Missouri | ED18DEN3020017 | Meramec Regional Planning Commission | Saint James | Planning | \$ 210,000 |
| Missouri | ED18DEN3030007 | Hardesty Renaissance Economic Development Corporation | Kansas City | Technical Assistance | \$ 53,125 |
| Missouri | ED18DEN3030029 | University of Missouri System | Kansas City | Technical Assistance | \$ 162,500 |
| Missouri | ED18HDQ3130009 | University of Missouri System | Columbia | Trade Adjustment Assistance | \$ 1,128,913 |
| Montana | 50105883 | Interbel Telephone Cooperative | Eureka | Public Works | \$ 486,000 |
| Montana | 56905887 | Northern Cheyenne Tribe | Lame Deer | Economic Adjustment Assistance | \$ 130,596 |
| Montana | 57905897 | Snowy Mountain Development Corporation | Lewistown | Economic Adjustment Assistance | \$ 250,000 |
| Montana | ED16DEN3020003 | Confederated Salish And Kootenai Tribes | Pablo | Planning | \$ 51,000 |
| Montana | ED16DEN3020011 | Northern Rocky Mountain Economic Development District | Bozeman | Planning | \$ 70,000 |
| Montana | ED16DEN3020022 | North Central Montana Economic Development District, Inc. | Great Falls | Planning | \$ 70,000 |
| Montana | ED16DEN3020025 | Bear Paw Development Corporation of Northern Montana | Havre | Planning | \$ 70,000 |
| Montana | ED16DEN3020027 | Beartooth Resource Conservation & Development Area Inc | Joliet | Planning | \$ 70,000 |
| Montana | ED16DEN3020028 | Southeastern Montana Development Corporation | Colstrip | Planning | \$ 70,000 |
| Montana | ED16DEN3020029 | Montana Business Assistance Connection Inc | Helena | Planning | \$ 70,000 |
| Montana | ED16DEN3020039 | Blackfeet Tribe of The Blackfeet Indian Reservation | Browning | Planning | \$ 51,000 |
| Montana | ED16DEN3020075 | Headwaters Resource Conservation & Development Area Inc | Butte | Planning | \$ 70,000 |
| Montana | ED16DEN3020076 | Eastern Plains Economic Development Corporation | Sidney | Planning | \$ 70,000 |
| Montana | ED16DEN3020077 | Snowy Mountain Development Corporation | Lewistown | Planning | \$ 70,000 |
| Montana | ED16DEN3020086 | Great Northern Development Corporation | Wolf Point | Planning | \$ 70,000 |
| Montana | ED16DEN3020098 | The Chippewa Cree Tribe of The Rocky Boy Reservation | Box Elder | Planning | \$ 51,000 |
| Montana | ED16DEN3020102 | Crow Tribe of Indians | Crow Agency | Planning | \$ 51,000 |
| Montana | ED16DEN3020104 | Fort Peck Assiniboine & Sioux Tribes | Poplar | Planning | \$ 51,000 |
| Montana | ED18DEN3020014 | Northern Rocky Mountain Economic Development District | Bozeman | Planning | \$ 50,000 |
| Montana | ED18DEN3020024 | Southeastern Montana Development Corporation | Colstrip | Planning | \$ 210,000 |
| Montana | ED18DEN3020030 | Beartooth Resource Conservation & Development Area Inc | Joliet | Planning | \$ 210,000 |
| Montana | ED18DEN3020033 | Bear Paw Development Corporation of Northern Montana | Havre | Planning | \$ 210,000 |
| Montana | ED18DEN3020034 | North Central Montana Economic Development District, Inc. | Great Falls | Planning | \$ 210,000 |
| Montana | ED18DEN3030032 | University of Montana | Missoula | Technical Assistance | \$ 146,000 |
| Nebraska | 50105882 | City of Gothenburg | Gothenburg | Public Works | \$ 615,673 |
| Nebraska | 50105893 | Metropolitan Community College | Omaha | Public Works | \$ 393,812 |
| Nebraska | ED16DEN3020014 | South Central Economic Development District, Inc. | Holdrege | Planning | \$ 70,000 |
| Nebraska | ED16DEN3020042 | West Central Nebraska Development District, Inc. | Ogallala | Planning | \$ 70,000 |
| Nebraska | ED16DEN3020074 | Central Nebraska Economic Development District | Chambers | Planning | \$ 70,000 |

| Nebraska | ED16DEN3020080 | Panhandle Area Development District | Scottsbluff | Planning | \$ | 70,000 |
|------------------------------|----------------------------------|--|----------------------|--------------------------------|----|-------------------|
| Nebraska | ED16DEN3020081 | Southeast Nebraska Development District | Lincoln | Planning | \$ | 70,000 |
| Nebraska | ED18DEN3020011 | Northeast Nebraska Economic Development District | Norfolk | Planning | \$ | 210,000 |
| Nebraska | ED18DEN3020012 | Omaha-Council Bluffs Metropolitan Area Planning Agency | Omaha | Planning | \$ | 210,000 |
| Nebraska | ED18DEN3030027 | University of Nebraska | Omaha | Technical Assistance | \$ | 112,000 |
| Nevada | 77907435 | Tahoe Prosperity Center | Incline Village | Economic Adjustment Assistance | \$ | 80,000 |
| Nevada | ED17SEA3020063 | Western Nevada Development District | Carson City | Planning | \$ | 80,000 |
| New Hampshire | ED17SEA3030034 | Nevada System of Higher Education | Reno Littleton | Technical Assistance | \$ | 125,000 |
| New Hampshire | ED16PHI3020013 ED16PHI3020031 | North Country Council Inc Rockingham Economic Development Corporation | Raymond | Planning Planning | \$ | 70,000 70,000 |
| New Hampshire | ED18PHI3020002 | New Hampshire Department of Business And Economic Affairs | Concord | Planning | \$ | 140,000 |
| New Jersey | 10114804 | The Borough of Paulsboro | Paulsboro | Public Works | \$ | 1,416,805 |
| New Jersey | 10114807 | Cape May County, New Jersey | Cape May Court House | Public Works | \$ | 3,000,000 |
| New Jersey | ED16PHI3020020 | South Jersey Economic Development District, Inc. | Vineland | Planning | \$ | 70,000 |
| New Jersey | ED16PHI3030063 | The State University of New Jersey, Rutgers | Newark | Technical Assistance | S | 116,667 |
| New Mexico | 80105220 | City of Roswell | Roswell | Public Works | \$ | 800,000 |
| New Mexico | 80105232 | Partnership for Community Action | Albuquerque | Public Works | s | 1,000,000 |
| New Mexico | 80105243 | Village of Los Lunas | Los Lunas | Public Works | \$ | 1,300,000 |
| New Mexico | 86905244 | City of Las Cruces | Las Cruces | Economic Adjustment Assistance | \$ | 250,000 |
| New Mexico | 87905219 | Jicarilla Apache Nation | Dulce | Economic Adjustment Assistance | \$ | 550,000 |
| New Mexico | 87905223 | ICAST | Albuquerque | Economic Adjustment Assistance | \$ | 300,000 |
| New Mexico | 87905263 | Navajo Technical University | Crownpoint | Assistance to Coal Communities | \$ | 1,000,300 |
| New Mexico | ED18AUS3020019 | North Central New Mexico Economic Development District | Santa Fe | Planning | \$ | 70,000 |
| New Mexico | ED18AUS3030032 | San Juan College | Farmington | Technical Assistance | \$ | 112,850 |
| New Mexico | ED18AUS3030034 | Science and Technology Corporation, University of New Mexico | Albuquerque | Technical Assistance | \$ | 112,850 |
| New York | 10114789 | Hudson Valley Community College | Troy | Public Works | \$ | 1,500,000 |
| New York | 10114793 | The Research Foundation for The State University of New York at Alfred | Alfred | Public Works | S | 1,500,000 |
| New York | 10114800 | Jefferson County Industrial Development Agency | Watertown | Public Works | \$ | 703,000 |
| New York | ED16PHI3020001 | Southern Tier East Regional Planning Development Board | Binghamton | Planning | \$ | 70,000 |
| New York | ED16PHI3020004 | Genesee Finger Lakes Regional Planning Council | Rochester | Planning | \$ | 70,000 |
| New York | ED16PHI3020005 | Central New York Regional Planning & Development Board | Syracuse | Planning | \$ | 70,000 |
| New York | ED16PHI3020014 | Southern Tier West Regional Planning & Development Board | Salamanca | Planning | \$ | 70,000 |
| New York | ED16PHI3020017 | Lake Champlain Lake George Regional Planning Board | Lake George | Planning | S | 70,000 |
| New York | ED16PHI3020018 | Mohawk Valley Economic Development District, Inc. | Mohawk | Planning | \$ | 70,000 |
| New York | ED16PHI3020023 | Southern Tier Central Regional Planning And Development Board | Corning | Planning | \$ | 70,000 |
| New York | ED16PHI3020048 | Capital District Regional Planning Commission | Albany | Planning | \$ | 70,000 |
| New York | ED16PHI3020050 | Seneca Nation of Indians | Salamanca | Planning | \$ | 46,520 |
| New York | ED16PHI3020084 | Hudson Valley Regional Council, Inc. | Newburgh | Planning | \$ | 70,000 |
| New York | ED16PHI3020085 | Saint Regis Mohawk Tribe | Hogansburg | Planning | S | 47,000 |
| New York | ED16PHI3030071 | The Research Foundation for The State University of New York | Albany | Technical Assistance | \$ | 116,667 |
| New York | ED16PHI3030074 | University of Rochester | Rochester | Technical Assistance | \$ | 116,667 |
| New York | ED18HDQ3130004 | The Research Foundation For The State University of New York | Binghamton | Trade Adjustment Assistance | \$ | 989,488 |
| New York | ED18PHI3030001 | The Hudson Valley Agri-Business Development Corporation | Hudson | Technical Assistance | \$ | 100,000 |
| North Carolina | 40107184 | Town of Black Mountain | Black Mountain | Public Works | \$ | 827,580 |
| North Carolina | 40107243 | Davie County | Mocksville | Public Works | \$ | 2,000,000 |
| North Carolina | 40107244 | Halifax Community College | Weldon | Public Works | \$ | 2,000,000 |
| North Carolina | 40107269 | City of Claremont | Claremont | Public Works | \$ | 2,000,000 |
| North Carolina | 40107277 | Jackson County | Sylva | Public Works | \$ | 2,015,395 |
| North Carolina | 46907281 | Maritime Heritage Foundation of Beaufort, North Carolina, Inc. | Beaufort | Economic Adjustment Assistance | \$ | 30,000 |
| North Carolina | 47907270 | James Sprunt Community College | Kenansville | Disaster Relief | \$ | 2,031,480 |
| North Carolina | 47907283 | Centralina Economic Development Commission, Inc. | Charlotte | Economic Adjustment Assistance | \$ | 40,000 |
| North Carolina | ED17ATL3020005 | Southwestern Nc Planning & Economic Development Commission | Sylva | Planning | \$ | 2,000 |
| North Carolina | ED17ATL3030034 | Fayetteville State University | Fayetteville | Technical Assistance | \$ | 118,000 |
| North Carolina | ED17ATL3030035 | Western Carolina University | Cullowhee | Technical Assistance | \$ | 118,000 |
| North Carolina | ED17ATL3030039 | University of North Carolina At Chapel Hill | Chapel Hill | Technical Assistance | \$ | 118,000 |
| North Carolina | ED18ATL3020006 | Neuse River Council of Governments | New Bern | Planning | \$ | 210,000 |
| North Carolina | ED18ATL3020009 | Southeastern Economic Development Commission | Elizabethtown | Planning | \$ | 210,000 |
| North Carolina | ED18ATL3020013 | Mid-East Commission | Washington | Planning | \$ | 210,000 |
| North Carolina | ED18ATL3020016 | Piedmont Triad Regional Development Corporation | Kernersville | Planning | \$ | 210,000 |
| North Carolina | ED18ATL3020019 | Land of Sky Regional Council | Asheville | Planning | \$ | 210,000 |
| North Carolina | ED18ATL3020020 | Upper Coastal Plain Council of Governments | Wilson | Planning | \$ | 210,000 |
| North Carolina | ED18ATL3020028 | Triangle J Council of Governments | Durham | Planning | \$ | 50,000 |
| North Carolina | ED18ATL3020029 | North Carolina Coastal Federation, Inc. | Newport | Planning | \$ | 48,036 |
| North Dakota | ED16DEN3020015 | North Central Planning Council | Devils Lake | Planning | \$ | 70,000 |
| North Dakota | ED16DEN3020016 | Standing Rock Sioux Tribe | Fort Yates | Planning | \$ | 51,000 |
| North Dakota | ED16DEN3020017 | Lake Agassiz Regional Council | Fargo | Planning | \$ | 70,000 |
| North Dakota | ED16DEN3020018 | Lewis And Clark Regional Development Council | Mandan | Planning | \$ | 70,000 |
| North Dakota | ED16DEN3020026 | Souris Basin Planning Council | Minot | Planning | \$ | 70,000 |
| North Dakota | ED16DEN3020038 | South Central Dakota Regional Council | Jamestown | Planning | \$ | 70,000 |
| North Dakota | ED16DEN3020040 | Tri County Regional Development Council | Williston | Planning | \$ | 70,000 |
| North Dakota | ED16DEN3020073 | Red River Regional Council | Grafton | Planning | \$ | 70,000 |
| North Dakota | ED16DEN3020093 | Turtle Mountain Band of Chippewa Indians | Belcourt | Planning | \$ | 51,000 |
| North Dakota | ED16DEN3020094 | Spirit Lake Tribe | Fort Totten | Planning | \$ | 51,000 |
| North Dakota | ED16DEN3020105 | Three Affiliated Tribes | New Town | Planning | \$ | 51,000 |
| North Dakota | ED18DEN3020021 | Souris Basin Planning Council | Minot | Planning | \$ | 210,000 |
| North Dakota | ED18DEN3020022 | Lewis And Clark Regional Development Council | Mandan | Planning | \$ | 210,000 |
| | ED18DEN3020023 | North Central Planning Council | Devils Lake | Planning | \$ | 210,000 |
| North Dakota | DD TOD DITTOCKOLD | | | | | |
| North Dakota North Dakota | ED18DEN3020037 | Lake Agassiz Regional Council | Fargo | Planning | \$ | 210,000 |
| | | | Fargo Fort Yates | Planning Planning | \$ | 210,000 51,000 |

| Ohio | 60106104 | Village of Delta | Delta | Public Works | S | 958,885 |
|----------------------------------|----------------|---|------------------|--------------------------------|----|-----------|
| Ohio | 6790608901 | Youngstown State University | Youngstown | Assistance to Coal Communities | s | 1,071,204 |
| Ohio | 67906118 | Shawnee State University | Portsmouth | Assistance to Coal Communities | S | 2,793,392 |
| Ohio | 67906120 | Ohio University | Athens | Assistance to Coal Communities | 2 | 1,603,204 |
| | ED16CHI3030034 | | | | | |
| Ohio | | Bowling Green State University | Bowling Green | Technical Assistance | \$ | 150,000 |
| Ohio | ED16CHI3030036 | Cleveland State University | Cleveland | Technical Assistance | \$ | 80,000 |
| Ohio | ED16PHI3020052 | Region 11 Council | Steubenville | Planning | S | 70,000 |
| Ohio | ED18CHI3030023 | The Ohio State University | Columbus | Technical Assistance | \$ | 28,205 |
| Oklahoma | 80105221 | City of Sapulpa | Sapulpa | Public Works | \$ | 1,500,000 |
| Oklahoma | 80105267 | City of Sallisaw | Sallisaw | Public Works | \$ | 490,000 |
| Oklahoma | 86905241 | Keetoowah Economic Development Authority | Tahlequah | Economic Adjustment Assistance | \$ | 277,184 |
| Oklahoma | ED18AUS3020020 | Kiamichi Economic Development District of Oklahoma | Wilburton | Planning | \$ | 70,000 |
| Oklahoma | ED18AUS3030026 | Pawnee Tribe of Oklahoma Inc | Pawnee | Planning | \$ | 64,000 |
| Oklahoma | ED18AUS3030036 | University of Oklahoma | Norman | Technical Assistance | \$ | 112,850 |
| Oregon | 70107439 | City of Silverton | Silverton | Public Works | S | 1,150,000 |
| Oregon | 70107446 | Oregon Institute of Technology | Klamath Falls | Public Works | 2 | 2,984,514 |
| | | | | | S | |
| Oregon | ED17SEA3020005 | C C D Business Development Corppration | Roseburg | Planning | S | 75,000 |
| Oregon | ED17SEA3020009 | Coquille Indian Tribe | North Bend | Planning | | 180,000 |
| Oregon | ED17SEA3020013 | Mid-Columbia Economic Development District | The Dalles | Planning | \$ | 85,000 |
| Oregon | ED17SEA3020014 | Greater Eastern Oregon Development Corporation | Pendleton | Planning | \$ | 75,000 |
| Oregon | ED17SEA3020019 | Central Oregon Intergovernmental Council | Bend | Planning | \$ | 75,000 |
| Oregon | ED17SEA3020021 | Confederated Tribes of The Umatilla Indian Reservation | Pendleton | Planning | \$ | 180,000 |
| Oregon | ED17SEA3020022 | Oregon Cascades West Council of Government Inc | Albany | Planning | \$ | 75,000 |
| Oregon | ED17SEA3020041 | Burns Paiute Tribe | Burns | Planning | \$ | 150,000 |
| Oregon | ED17SEA3020042 | South Central Oregon Economic Devolopement District | Klamath Falls | Planning | S | 75,000 |
| Oregon | ED17SEA3020043 | Northeast Oregon Economic Development District | Enterprise | Planning | S | 75,000 |
| Oregon | ED17SEA3020045 | The Confederated Tribes of Siletz Indians | Siletz | Planning | S | 180,000 |
| | ED17SEA3020047 | Greater Portland Economic Development District, Inc. | Portland | Planning | s | 75,000 |
| Oregon | | | | | | |
| Oregon | ED17SEA3020048 | Columbia-Pacific Economic Development District of Oregon | Saint Helens | Planning | \$ | 75,000 |
| Oregon | ED17SEA3020049 | Affiliated Tribes of Northwest Indians Economic Development Corporation | Portland | Planning | \$ | 225,000 |
| Oregon | ED17SEA3020051 | Mid-Williamette Valley Council of Governments | Salem | Planning | \$ | 75,000 |
| Oregon | ED17SEA3020077 | Southern Oregon Regional Economic Development, Inc. | Medford | Planning | \$ | 75,000 |
| Oregon | ED17SEA3030029 | University of Oregon | Eugene | Technical Assistance | \$ | 143,025 |
| Oregon | ED18SEA3020015 | City of John Day | John Day | Planning | S | 70,000 |
| Oregon | ED18SEA3030001 | Columbia Gorge Community College | The Dalles | Technical Assistance | S | 25,000 |
| Oregon | ED18SEA3030002 | City of Brookings | Brookings | Technical Assistance | S | 50,000 |
| Pennsylvania | 10114802 | The Enterprise Center Community Development Corporation | Philadelphia | Public Works | S | 155,000 |
| Pennsylvania | 17914803 | Bedford County Chamber Foundation | Alum Bank | Assistance to Coal Communities | s | 616,758 |
| | | | | | | |
| Pennsylvania | 17914827 | Towanda Municipal Authority | Towanda | Assistance to Coal Communities | S | 3,000,000 |
| Pennsylvania | 17914836 | Juniata Business and Industry, Inc. | Mifflintown | Assistance to Coal Communities | \$ | 1,890,000 |
| Pennsylvania | ED16PHI3020003 | SEDA Council of Governments | Lewisburg | Planning | \$ | 70,000 |
| Pennsylvania | ED16PHI3020010 | Northern Tier Regional Planning & Development Commission | Towanda | Planning | \$ | 70,000 |
| Pennsylvania | ED16PHI3020011 | Economic Development Council of Northeastern Pennsylvania | Pittston | Planning | \$ | 70,000 |
| Pennsylvania | ED16PHI3020025 | Northwest Pennsylvania Regional Planning & Developement Commission | Oil City | Planning | \$ | 70,000 |
| Pennsylvania | ED16PHI3020046 | Southwestern Pennsylvania Corporation | Pittsburgh | Planning | S | 70,000 |
| Pennsylvania | ED16PHI3020047 | North Central Pennsylvania Regional Planning & Development Commission | Ridgway | Planning | \$ | 70,000 |
| Pennsylvania | ED16PHI3020049 | Southern Alleghenies Planning And Development Commission | Altoona | Planning | S | 70,000 |
| Pennsylvania | ED16PHI3030065 | The Pennsylvania State University | University Park | Technical Assistance | S | 116,667 |
| Pennsylvania | | | King Of Prussia | Trade Adjustment Assistance | S | 1,155,374 |
| | ED18HDQ3130006 | Mid-Atlantic Employers' Association | | | | |
| Puerto Rico | 16914820 | Universidad del Sagrado Corazon | San Juan | Disaster Relief | S | 400,000 |
| Puerto Rico | 17914798 | Puerto Rico Trade and Export Company | San Juan | Disaster Relief | \$ | 1,624,000 |
| Puerto Rico | 17914805 | Puerto Rico Science, Technology and Research Trust | San Juan | Disaster Relief | \$ | 4,442,000 |
| Puerto Rico | 17914809 | Foundation for Puerto Rico | San Juan | Disaster Relief | \$ | 5,584,880 |
| Puerto Rico | 17914810 | University of Puerto Rico Mayaguez | Mayaguez | Disaster Relief | \$ | 500,000 |
| Puerto Rico | 17914824 | Universidad del Sagrado Corazon | San Juan | Disaster Relief | \$ | 1,915,000 |
| Puerto Rico | 17914833 | Centro Unido De Detallistas De Puerto Rico | San Juan | Disaster Relief | \$ | 801,824 |
| Puerto Rico | 17914835 | Iniciativa Technologica Centro Oriental, Inc | Caguas | Disaster Relief | S | 3,508,551 |
| Puerto Rico | 17914838 | Puerto Rico Manufacturing Extension, Inc. | San Juan | Disaster Relief | \$ | 1,172,635 |
| Puerto Rico | ED16PHI3030073 | University of Puerto Rico | Mayaguez | Technical Assistance | S | 116,667 |
| Rhode Island | 10114767 | University of Rhode Island, Department of Environmental Management | Providence | Public Works | s | 1,661,500 |
| South Carolina | 17914837 | U.S. Endowment for Forestry and Communities, Inc. | Greenville | Economic Adjustment Assistance | S | 3,000,000 |
| South Carolina South Carolina | | Piedmont Technical College, Inc. | | Public Works | S | |
| | 40107250 | | Greenwood | | | 1,500,000 |
| South Carolina | 40107262 | City of Bishopville | Bishopville | Public Works | S | 880,000 |
| South Carolina | 46907275 | Darlington County Water and Sewer Authority | Darlington | Disaster Relief | \$ | 48,000 |
| South Carolina | 47907289 | Berkeley County | Moncks Corner | Disaster Relief | \$ | 1,944,940 |
| South Carolina | ED17ATL3030040 | University of South Carolina | Columbia | Technical Assistance | \$ | 118,000 |
| South Dakota | 50105889 | City of Lake Norden | Lake Norden | Public Works | \$ | 969,000 |
| South Dakota | 57905890 | North Sioux City Economic Development Corporation | North Sioux City | Economic Adjustment Assistance | S | 686,586 |
| South Dakota | ED16DEN3020002 | | Yankton | Planning | S | 70,000 |
| South Dakota | ED16DEN3020004 | Central South Dakota Enhancement District | Pierre | Planning | s | 70,000 |
| South Dakota | ED16DEN3020004 | Northeast Council Governments | Aberdeen | Planning | S | 70,000 |
| South Dakota | | | | | \$ | |
| | ED16DEN3020021 | 1St District Association of Local Governments | Watertown | Planning | | 70,000 |
| South Dakota | ED16DEN3020024 | Black Hills Council of Local Governments | Rapid City | Planning | \$ | 70,000 |
| South Dakota | ED16DEN3020034 | Lower Brule Sioux Tribe | Lower Brule | Planning | S | 51,000 |
| South Dakota | ED16DEN3020041 | South Eastern Council of Governments | Sioux Falls | Planning | \$ | 70,000 |
| South Dakota | ED16DEN3020095 | Oglala Sioux Tribe of Pine Ridge Indian Reservation | Pine Ridge | Planning | \$ | 51,000 |
| South Dakota | ED16DEN3020096 | Rosebud Sioux Tribe | Rosebud | Planning | S | 23,000 |
| South Dakota | ED16DEN3020097 | Sisseton-Wahpeton Oyate | Agency Village | Planning | \$ | 51,000 |
| South Dakota | ED16DEN3020101 | Yankton Sioux Tribe | Wagner | Planning | S | 51,000 |
| South Dakota | ED18DEN3030025 | South Dakota State University | Brookings | Technical Assistance | S | 145,000 |
| | | | | | • | - 15,000 |

| Tennessee | 4010721701 | City of Humboldt | Humboldt | Public Works | S | 1,372,000 |
|-----------|----------------|--|----------------------------|--------------------------------|----|------------------|
| Tennessee | 40107260 | Franklin County | Winchester | Public Works | s | 2,000,000 |
| Tennessee | 40107294 | Town of Huntland | Huntland | Public Works | S | 500,000 |
| Tennessee | 47907274 | City of Johnson City | Johnson City | Assistance to Coal Communities | S | 1,500,000 |
| Tennessee | 86905272 | United South & Eastern Tribes, Inc. | Nashville | Economic Adjustment Assistance | S | 190,916 |
| Tennessee | ED17ATL3030037 | Tennessee Technological University | Cookeville | Technical Assistance | S | 118,000 |
| Tennessee | ED17ATL3030038 | University of Tennessee | Knoxville | Technical Assistance | S | 118,000 |
| Tennessee | ED18ATL3020001 | Memphis Area Association of Government (MAAG) | Cordova | Planning | S | 210,000 |
| Tennessee | ED18ATL3020002 | The South Central Tennessee Development District | Mount Pleasant | Planning | S | 210,000 |
| Tennessee | ED18ATL3020003 | Upper Cumberland Development District | Cookeville | Planning | S | 210,000 |
| Tennessee | ED18ATL3020005 | First Tennessee Development District | Johnson City | Planning | S | 210,000 |
| Tennessee | ED18ATL3020007 | Greater Nashville Regional Council (Inc) | Nashville | Planning | s | 210,000 |
| Tennessee | ED18ATL3020008 | Northwest Tennessee Development District Inc | Martin | Planning | S | 210,000 |
| Tennessee | ED18ATL3020017 | Southwest Tennessee Development District | Jackson | Planning | s | 210,000 |
| Texas | 80105226 | City of Tulia | Tulia | Public Works | S | 1,200,000 |
| Texas | 80105227 | City of San Angelo Development Corporation | San Angelo | Public Works | S | 1,250,000 |
| Texas | 80105242 | EL Paso Water Utilities | El Paso | Public Works | S | 1,000,000 |
| Texas | 80105252 | City of Corsicana | Corsicana | Public Works | s | 500,000 |
| Texas | 80105260 | Brownsville Navagation District | Brownsville | Public Works | S | 1,800,000 |
| Texas | 80105265 | Hidalgo Economic Development Corporation | Hidalgo | Public Works | S | 1,200,000 |
| Texas | 86905257 | Lamar University | Beaumont | Disaster Relief | S | 350,000 |
| Texas | 87905222 | City of Mount Vernon | Mount Vernon | Economic Adjustment Assistance | s | 1,500,000 |
| Texas | 87905229 | Texas A&M University-Corpus Christi | Corpus Christi | Economic Adjustment Assistance | S | 350,000 |
| Texas | 87905233 | Alamo Area Council of Governments | San Antonio | Economic Adjustment Assistance | s | 100,000 |
| Texas | 87905234 | Brazos Valley Council of Governments | Bryan | Economic Adjustment Assistance | S | 180,000 |
| Texas | 87905235 | Capital Area Council of Government | Austin | Economic Adjustment Assistance | s | 180,000 |
| Texas | 87905236 | Deep East Texas Council of Governments | Jasper | Economic Adjustment Assistance | S | 180,000 |
| Texas | 87905237 | Gulf Coast Economic Development District | Houston | Disaster Relief | S | 240,000 |
| Texas | 87905238 | South East Texas Economic Development District | Beaumont | Disaster Relief | S | |
| | | | | Disaster Relief | S | 180,000 |
| Texas | 87905239 | Golden Crescent Regional Planning Commission | Victoria | | S | 180,000 |
| Texas | 87905248 | City of Port Lavaca | Port Lavaca Port Arthur | Disaster Relief | | 1,200,000 |
| Texas | 87905249 | Lamar State College Port Arthur | | Disaster Relief | \$ | 1,600,000 |
| Texas | 87905250 | Port Arthur Economic Development Corporation | Port Arthur | Disaster Relief | \$ | 4,700,000 |
| Texas | 87905251 | Port of Beaumont Navigation District of Jefferson Co TX | Beaumont | Disaster Relief | \$ | 5,000,000 |
| Texas | 87905254 | City of Ingleside Texas | Ingleside | Disaster Relief | \$ | 5,000,000 |
| Texas | 87905255 | Coastal Bend Council of Governments | Corpus Christi | Disaster Relief | \$ | 180,000 |
| Texas | 87905258 | City of Port Aransas | Port Aransas | Disaster Relief | \$ | 5,000,000 |
| Texas | 87905268 | Hidden Star Resources | Austin | Disaster Relief | \$ | 600,000 |
| Texas | 87905270 | Port of Port Arthur Navigation District | Port Arthur | Disaster Relief | \$ | 4,800,000 |
| Texas | 87905271 | City of Aransas Pass | Aransas Pass | Disaster Relief | \$ | 4,800,000 |
| Texas | ED18AUS3020001 | Alamo Area Council of Governments | San Antonio | Planning | \$ | 210,000 |
| Texas | ED18AUS3020002 | Deep East Texas Council of Governments | Jasper | Planning | \$ | 210,000 |
| Texas | ED18AUS3020004 | Brazos Valley Council of Governments | Bryan | Planning | \$ | 210,000 |
| Texas | ED18AUS3020005 | Coastal Bend Council of Governments | Corpus Christi | Planning | \$ | 210,000 |
| Texas | ED18AUS3020006 | South Texas Development Council | Laredo | Planning | \$ | 210,000 |
| Texas | ED18AUS3020007 | Lower Rio Grande Valley Development Council | Weslaco | Planning | \$ | 210,000 |
| Texas | ED18AUS3020008 | North Central Texas Council of Governments | Arlington | Planning | \$ | 210,000 |
| Texas | ED18AUS3020009 | Heart of Texas Economic Development Distric Incorporated | Waco | Planning | \$ | 210,000 |
| Texas | ED18AUS3020010 | Development District of Central Texas | Belton | Planning | \$ | 210,000 |
| Texas | ED18AUS3020011 | Nortex Regional Planning Commission | Wichita Falls | Planning | \$ | 210,000 |
| Texas | ED18AUS3020012 | North East Texas Economic Development District | Texarkana | Planning | \$ | 210,000 |
| Texas | ED18AUS3020013 | East Texas Council of Governments | Kilgore | Planning | \$ | 210,000 |
| Texas | ED18AUS3020014 | Texoma Council of Governments | Sherman | Planning | \$ | 210,000 |
| Texas | ED18AUS3020015 | Middle Rio Grande Development Council | Carrizo Springs | Planning | \$ | 210,000 |
| Texas | ED18AUS3020016 | South East Texas Economic Development District, Inc | Beaumont | Planning | \$ | 210,000 |
| Texas | ED18AUS3020017 | Concho Valley Economic Development District, Incorporated | San Angelo | Planning | \$ | 210,000 |
| Texas | ED18AUS3020018 | West Central Texas Economic Development District Corporation | Abilene | Planning | \$ | 210,000 |
| Texas | ED18AUS3020021 | Gulf Coast Economic Development District, Inc. | Houston | Planning | \$ | 210,000 |
| Texas | ED18AUS3020022 | Capital Area Council of Governments | Austin | Planning | S | 210,000 |
| Texas | ED18AUS3020023 | Golden Crescent Regional Planning Commission | Victoria | Planning | \$ | 210,000 |
| Texas | ED18AUS3020025 | South Texas College | Mcallen | Planning | \$ | 100,000 |
| Texas | ED18AUS3030024 | Texoma Council of Governments | Sherman | Technical Assistance | \$ | 75,000 |
| Texas | ED18AUS3030033 | Texas A&M University-Corpus Christi | Corpus Christi | Technical Assistance | 2 | 112,850 |
| Texas | ED18AUS3030035 | The University of Texas At Tyle | Tyler | Technical Assistance | s | 112,850 |
| Texas | ED18AUS3030037 | The University of Texas Rio Grande Valley | Harlingen | Technical Assistance | S | 112,850 |
| Texas | ED18HDQ3130002 | University of Texas At San Antonio, The | San Antonio | Trade Adjustment Assistance | s | 1,145,078 |
| Utah | 50105892 | Mount Pleasant City Corporation | Mount Pleasant | Public Works | S | 249,200 |
| Utah | 50105894 | Provo City Corporation | Provo | Public Works | \$ | 1,819,227 |
| Utah | 57905891 | Dixie State University | | Economic Adjustment Assistance | \$ | 875,048 |
| | ED16DEN3020030 | Mountainland Economic Development District | St. George | | \$ | |
| Utah | | Five County Association of Governments | Orem St George | Planning Planning | S | 70,000 70,000 |
| Utah | ED16DEN3020052 | | | | \$ | |
| Utah | ED16DEN3020078 | Uintah Basin Economic Development District | Roosevelt | Planning | | 70,000 |
| Utah | ED16DEN3020083 | South Eastern Utah Economic Development District | Price | Planning | \$ | 70,000 |
| Utah | ED16DEN3020084 | The Six County Economic Development District | Richfield | Planning | \$ | 70,000 |
| Utah | ED16DEN3020085 | Bear River Association of Government | Logan | Planning | \$ | 70,000 |
| Utah | ED16DEN3020087 | Wasatch Front Regional Council / Wasatch Front Economic Development District | | Planning | \$ | 70,000 |
| Utah | ED18DEN3030035 | Dixie State University | St George | Technical Assistance | \$ | 143,000 |

| Vermont | 17914808 | Northern Vermont University | Lyndonville | Economic Adjustment Assistance | \$ | 289,420 |
|----------------|----------------|--|------------------|--|----|-------------|
| Vermont | 17914823 | Town of Fairfax | Fairfax | Economic Adjustment Assistance | S | 463,000 |
| Vermont | ED16PHI3020055 | Northwest Regional Planning Commission | Saint Albans | Planning | \$ | 70,000 |
| Vermont | ED16PHI3020056 | Eastern Vermont Economic Development District, Inc. | Woodstock | Planning | S | 70,000 |
| Vermont | ED18HDQ3030013 | Rural Innovation Strategies, Inc. | Hartland | Technical Assistance | \$ | 330,000 |
| Virgin Islands | 16914818 | Government of United States Virgin Islands | Charlotte Amalie | Disaster Relief | \$ | 304,000 |
| Virginia | 10114788 | Commonwealth Center for Advanced Manufacturing | Disputanta | Public Works | S | 3,150,000 |
| Virginia | ED16PHI3020006 | Central Shenandoah Planning District Commission | Staunton | Planning | \$ | 70,000 |
| Virginia | ED16PHI3020009 | Mount Rogers Planning District Commission | Marion | Planning | \$ | 70,000 |
| Virginia | ED16PHI3020012 | Cumberland Plateau Planning District Commission | Lebanon | Planning | \$ | 70,000 |
| Virginia | ED16PHI3020015 | Lenowisco Planning District Commission | Duffield | Planning | \$ | 70,000 |
| Virginia | ED16PHI3020016 | Accomack-Northampton Planning District Commission | Accomac | Planning | \$ | 70,000 |
| Virginia | ED16PHI3020028 | Northern Neck Planning District Commission | Warsaw | Planning | \$ | 70,000 |
| Virginia | ED16PHI3020032 | West Piedmont Planning District Commission | Martinsville | Planning | \$ | 70,000 |
| Virginia | ED16PHI3020040 | New River Valley Regional Commission | Radford | Planning | S | 70,000 |
| Virginia | ED16PHI3020041 | Southside Planning District Commissions | South Hill | Planning | \$ | 70,000 |
| Virginia | ED16PHI3020044 | Crater Planning District Commission | Petersburg | Planning | \$ | 70,000 |
| Virginia | ED16PHI3030064 | Virginia Polytechnic Institute & State University | Blacksburg | Technical Assistance | \$ | 116,663 |
| Washington | 77907436 | Tri-County Economic Development District | Colville | Economic Adjustment Assistance | \$ | 30,000 |
| Washington | 77907455 | Port of Pasco | Pasco | Disaster Relief | S | 7,110,012 |
| Washington | 77907462 | Lewis County Economic Development Council | Chehalis | Assistance to Coal Communities | S | 300,000 |
| Washington | ED17SEA3020006 | Spokane Tribe of The Spokane Reservation | Wellpinit | Planning | S | 150,000 |
| Washington | ED17SEA3020008 | Makah Indian Tribe of The Makah Indian Reservation | Neah Bay | Planning | S | 180,000 |
| Washington | ED17SEA3020015 | Southeast Washington Economic Development Association | Clarkston | Planning | s | 75,000 |
| Washington | ED17SEA3020015 | Central Puget Sound Economic Development District | Seattle | Planning | S | 100,000 |
| Washington | ED17SEA3020010 | Tri County Economic Development District | Colville | Planning | S | 70,000 |
| | ED17SEA3020017 | | Richland | Planning | S | 75,000 |
| Washington | | Benton-Franklin Council of Governments | | | | |
| Washington | ED17SEA3020056 | Jamestown S'klallam Tribe | Sequim | Planning | S | 186,000 |
| Washington | ED17SEA3020076 | North Central Washington Economic Development District | Wenatchee | Planning | \$ | 75,000 |
| Washington | ED17SEA3020078 | North Olympic Peninsula Resource Conservation & Development Council | Port Angeles | Planning | \$ | 82,000 |
| Washington | ED17SEA3030027 | Washington State University | Pullman | Technical Assistance | \$ | 100,000 |
| Washington | ED17SEA3030032 | University of Washington | Seattle | Technical Assistance | S | 100,000 |
| Washington | ED18HDQ3130010 | Trade Task Group | Seattle | Trade Adjustment Assistance | S | 1,286,622 |
| Washington | ED18SEA3020007 | Cowlitz Wahkiakum Council of Governments | Kelso | Planning | \$ | 70,000 |
| West Virginia | 10114775 | Business Development Corporation of the Northern Panhandle | Weirton | Public Works | \$ | 2,640,000 |
| West Virginia | 10114796 | City of Weirton | Weirton | Public Works | S | 1,174,435 |
| West Virginia | 16914816 | Warrior Creek Development, Inc. | War | Assistance to Coal Communities | S | 69,700 |
| West Virginia | 16914819 | Coalfield Development Corporation | Wayne | Assistance to Coal Communities | S | 222,000 |
| West Virginia | 17914795 | Greenbrier Valley Economic Development Corporation | Maxwelton | Economic Adjustment Assistance | S | 1,212,000 |
| West Virginia | 17914812 | Buffalo Creek Public Service District | Amherstdale | Assistance to Coal Communities | S | 1,500,000 |
| West Virginia | 17914815 | City of Bluefield | Bluefield | Assistance to Coal Communities | 2 | 1,000,000 |
| West Virginia | 17914828 | Region 4 Planning and Development Council | Summersville | Assistance to Coal Communities | S | 250,000 |
| West Virginia | 17914829 | Woodlands Community Lenders, Inc. | Elkins | Assistance to Coal Communities Assistance to Coal Communities | s | 452,500 |
| West Virginia | 17914830 | Benedum Airport Authority | Bridgeport | Disaster Relief | S | 1,704,000 |
| | | | | | \$ | |
| West Virginia | 17914832 | Branchland-Midkiff Public Service District | Branchland | Assistance to Coal Communities | | 540,000 |
| West Virginia | ED16PHI3020019 | Eastern Panhandle Regional Planning And Development Council | Martinsburg | Planning | \$ | 70,000 |
| West Virginia | ED16PHI3020024 | Region VII Planning and Development Council | Buckhannon | Planning | \$ | 70,000 |
| West Virginia | ED16PHI3020033 | Mid-Ohio Valley Regional Planning and Development Council | Parkersburg | Planning | \$ | 70,000 |
| West Virginia | ED16PHI3020051 | Region 1 Planning & Development Council | Princeton | Planning | \$ | 70,000 |
| West Virginia | ED16PHI3020053 | Region 2 Plg & Dev Council | Huntington | Planning | S | 70,000 |
| West Virginia | ED16PHI3020054 | Region 4 Planning and Development Council | Summersville | Planning | \$ | 70,000 |
| West Virginia | ED16PHI3020060 | Regional Intergovernmental Council | South Charleston | Planning | \$ | 70,000 |
| West Virginia | ED16PHI3020080 | Region 8 Planning and Development Council | Petersburg | Planning | S | 70,000 |
| West Virginia | ED16PHI3020081 | Bel-O-Mar Regional Council | Wheeling | Planning | \$ | 70,000 |
| West Virginia | ED16PHI3020082 | Region VI Planning and Development Council | Fairmont | Planning | S | 70,000 |
| West Virginia | ED16PHI3030072 | Marshall University Research Corporation | Huntington | Technical Assistance | S | 116,667 |
| West Virginia | ED18PHI3020005 | Marshall University Research Corporation | Huntington | Planning | 2 | 100,000 |
| West Virginia | | 4 McDowell County Public Service District | Welch | Assistance to Coal Communities | S | 1,750,000 |
| Wisconsin | 60106112 | Lac du Flambeau Band of Lake Superior Chippewa Indians | Lac du Flambeau | Public Works | 2 | 3,000,000 |
| Wisconsin | 67906117 | City of La Crosse | La Crosse | Disaster Relief | S | 3,677,920 |
| Wisconsin | ED16CHI3030030 | University of Wisconsin System | Madison | Technical Assistance | S | 150,000 |
| Wisconsin | | | Menomonie | | | |
| | ED16CHI3030038 | University of Wisconsin- System | | Technical Assistance | \$ | 80,000 |
| Wisconsin | ED18CHI3020001 | Great Lakes Inter-Tribal Council, Inc. | Lac Du Flambeau | Planning | \$ | 153,000 |
| Wisconsin | ED18CHI3020005 | East Central Wisconsin Regional Planning Commission | Menasha | Planning | S | 210,000 |
| Wisconsin | ED18CHI3020018 | Southwestern Wisconsin Regional Planning Commission | Platteville | Planning | \$ | 210,000 |
| Wisconsin | ED18CHI3020021 | Thrive, Inc. | Madison | Planning | \$ | 70,000 |
| Wisconsin | ED18CHI3020028 | West Central Wisconsin Regional Planning Commission | Eau Claire | Planning | \$ | 16,880 |
| Wyoming | 57905905 | Sheridan Economic & Educational Development Authority | Sheridan | Assistance to Coal Communities | \$ | 2,258,559 |
| Wyoming | ED18DEN3020006 | Central Wyoming College | Riverton | Planning | S | 40,000 |
| | | The state of the s | | | | 383,102,024 |

^{*}Note: EDA did not have any investments in FY 2018 to American Samoa, Northern Mariana Islands, Guam, Federated States of Micronesia, Republic of Marshall Islands, or Republic of Palau.

^{*}For grants that receive funding from more than one program, this report lists the full amount under the program that contributes the most funding. This results in small differences at the aggregate program level when compared to financial reports for the same period.

| States | | tment from EDA FY 2018 Public Works and Economic Adjustment Assista Applicant | City | Program Category | EDA \$ | | Est.Private. Investment | Priv. Inv.Ratio |
|----------------------------------|------------------------|--|---------------------------------|--|--------|------------------------|--------------------------------|-----------------|
| Alabama | 40107248 | JC Calhoun State Community College | Tanner | Public Works | S | 1,535,000 | \$ 32,515,000 | 21.2 |
| Alabama | 40107272 | City of Brewton | Brewton | Public Works | S | 2,800,000 | \$ 5,910,000 | 2.1 |
| Alabama | 40107295 | Wallace State Community College - Hanceville | Hanceville | Public Works | S | 2,000,000 | • | - |
| Alabama | 40107299 | City of Talladega | Talladega | Public Works Public Works | s s | 459,557 | | 217.6 |
| Alaska Alaska | 70107438 70107452 | Organized Village of Kake City of Chevak | Kake Chevak | Public Works Public Works | \$ | 1,800,000 562,571 | | 1.4 0.7 |
| Arizona | 70107452 | Chicanos Por La Causa, Inc. | Phoenix | Public Works | S | 808,666 | \$ - | - |
| Arizona | 70107457 | Chinle Chapter Government | Chinle | Public Works | \$ | 250,000 | \$ - | |
| Arkansas | 80105217 | City of Fort Smith | Fort Smith | Public Works | \$ | 800,000 | \$ - | - |
| Arkansas | 80105225 | Stone County | Mountain View | Public Works | S | 1,000,000 | | 0.1 |
| Arkansas | 80105264 | City of North Little Rock | North Little Rock | Public Works | \$ | 869,964 | | 13.1 |
| Arkansas California | 80105266 7010727501 | Cleveland County City of Willows | Rison Willows | Public Works Public Works | S | 660,000 1,218,304 | | 7.0 |
| California | 7010727301 | San Manuel Band of Mission Indians | Highland | Public Works | S | 2,964,360 | | 7.1 |
| California | 70107441 | Bishop Painte Tribe | Bishop | Public Works | S | 2,116,710 | | 2.4 |
| California | 70107442 | San Diego Electrical Training Trust | San Diego | Public Works | S | 3,000,000 | | - |
| California | 70107451 | Peralta Community College District | Oakland | Public Works | S | 3,000,000 | | - |
| California | 70107461 | City of Perris | Perris | Public Works | S | 5,510,964 | | 1.0 |
| Delaware | 10114801 | Delaware Technical and Community College | Dover | Public Works | S | 1,975,800 | \$ 1,501,500 | 0.8 |
| Florida | 40107242 | Embry-Riddle Aeronautical University, Inc. | Daytona Beach | Public Works Public Works | S | 1,000,000 | \$ 1,640,000 | 1.6 |
| Georgia Georgia | 40107225 40107249 | Moultrie Colquitt County Development Authority City of Forsyth | Moultrie Forsyth | Public Works Public Works | S S | 1,860,871 510,790 | \$ 2,000,000 \$ 46.000,000 | 90.1 |
| Georgia | 40107249 | City of Chickamauga | Chickamauga | Public Works | S | 720,135 | | 138.9 |
| Idaho | 7010693201 | East Central Idaho Planning and Development Association, Inc. | Rexburg | Public Works | \$ | 789,000 | | - 150.2 |
| Idaho | 70107454 | Idaho Rural Water Association | Boise | Public Works | S | 1,447,200 | | 0.3 |
| Illinois | 60106096 | Greenville College | Greenville | Public Works | \$ | 999,968 | | - |
| Illinois | 60106101 | Taylorville Development Association | Taylorville | Public Works | \$ | 537,288 | \$ 60,000,000 | 111.5 |
| Illinois | 60106103 | City of Carmi | Carmi | Public Works | \$ | 512,680 | | 1.6 |
| Illinois | 60106106 | City of Waukegan | Waukegan | Public Works | S | 2,142,247 | | 1.4 |
| Illinois Illinois | 60106110 67906097 | Southern Illinois Airport Authority | Carbondale | Public Works | \$ | 3,750,000 938.447 | | 0.1 9.1 |
| Illinois | 67906108 | Prairie State College America's Central Port District | Chicago Heights Granite City | Economic Adjustment Assistance Economic Adjustment Assistance | \$ | 2,272,895 | | 9.: |
| Illinois | 67906113 | Illinois Eastern Community Colleges District 529 | Olney | Economic Adjustment Assistance Economic Adjustment Assistance | \$ | 300,000 | \$ 1,250,000 | 0.: |
| Iowa | 50105898 | Iowa State University Research Park | Ames | Public Works | S | 1,743,558 | | 5.7 |
| Kansas | 50105884 | City of Emporia | Emporia | Public Works | S | 1,341,000 | | 28.3 |
| Kansas | 50105885 | City of Sterling | Sterling | Public Works | \$ | 247,609 | \$ 2,000,000 | 8.1 |
| Kentucky | 40107240 | Simpson County Water District | Franklin | Public Works | \$ | 665,000 | | 290.2 |
| Kentucky | 40107303 | City of Carrollton | Carrollton | Public Works | \$ | 820,000 | | 348.8 |
| Kentucky | 4790709802 | WestCare Kentucky, Inc. | Ashcamp | Economic Adjustment Assistance | \$ | 330,790 | \$ 800,000 | 2.4 |
| Louisiana | 80105231 | Louisiana State University | Baton Rouge | Public Works | S | 1,100,000 | | 72.7 |
| Louisiana Louisiana | 80105240 80105246 | West St Mary Parish Port Harbor and Terminal District | Franklin Alexandria | Public Works Public Works | S S | 1,300,000 400,000 | | 1.3 |
| Maine | 10114790 | Central Louisiana Economic Development Alliance Town of Hartland | Hartland | Public Works Public Works | S | 1,930,000 | | - 1.3 |
| Maine | 10114799 | Midcoast Regional Redevelopment Authority | Brunswick | Public Works | s | 615.000 | s - | - |
| Maine | 10114806 | City of Rockland | Rockland | Public Works | S | 830,000 | \$ - | |
| Maryland | 10114817 | Town of Easton | Easton | Public Works | S | 2,282,750 | \$ 4,500,000 | 2.0 |
| Massachusetts | 10114797 | City of Chelsea | Chelsea | Public Works | S | 3,000,000 | | 2.9 |
| Michigan | 60106100 | City of Coopersville | Coopersville | Public Works | S | 2,167,200 | | 24.9 |
| Michigan | 60106102 | Saginaw County Road Commission | Saginaw | Public Works | S | 2,000,000 | | 3.3 |
| Michigan | 60106107 | City of Fremont | Fremont Bemidii | Public Works | \$ | 738,425 | | 6.0 |
| Minnesota Minnesota | 6010607801 60106119 | Bemidji Regional Airport Authority Lower Sioux Indian Community | Morton | Public Works Public Works | \$ | 200,000 4,490,615 | | 10.0 |
| Mississippi | 40107246 | MS State University Research & Technology Corporation | Starkville | Public Works | S | 1,815,000 | | 0.4 |
| Mississippi | 40107267 | City of Baldwyn | Baldwyn | Public Works | s | 1,555,675 | | 36.4 |
| Mississippi | 47907296 | City of Corinth | Corinth | Economic Adjustment Assistance | S | 1,500,000 | | 105.7 |
| Missouri | 50105881 | Cox College | Springfield | Public Works | S | 2,230,186 | | - |
| Missouri | 50105886 | City of Piedmont | Piedmont | Public Works | \$ | 500,000 | | |
| Missouri | 57905904 | City of Potosi | Potosi | Economic Adjustment Assistance | S | | \$ 10,400,000 | 6.0 |
| Montana Nebraska | 50105883 50105882 | Interbel Telephone Cooperative City of Gothenburg | Eureka Gothenburg | Public Works Public Works | \$ | 486,000 615.673 | | 0.3 |
| Nebraska | 50105893 | Metropolitan Community College | Omaha | Public Works | S | 393,812 | | - 1.1 |
| New Jersey | 10114804 | The Borough of Paulsboro | Paulsboro | Public Works | S | 1,416,805 | | 7.1 |
| New Jersey | 10114807 | County of Cape May, New Jersey | Cape May Court House | Public Works | S | 3,000,000 | | 0.6 |
| New Mexico | 80105220 | City of Roswell | Roswell | Public Works | \$ | 800,000 | \$ - | |
| New Mexico | 80105232 | Partnership for Community Action | Albuquerque | Public Works | S | 1,000,000 | | - |
| New Mexico | 80105243 | Village of Los Lunas | Los Lunas | Public Works | S | 1,300,000 | | |
| New York | 10114789 | Hudson Valley Community College | Troy | Public Works | S | 1,500,000 | | 2.2 |
| New York New York | 10114793 | Research Foundation State University of New York at Alfred | Alfred | Public Works Public Works | S | 1,500,000 | | 0.3 |
| New York North Carolina | 10114800 40107184 | Jefferson County Industrial Development Agency Town of Black Mountain | Watertown Black Mountain | Public Works Public Works | \$ | 703,000 827,580 | \$ 3,500,000 \$ 25,400,000 | 5.0 30.7 |
| North Carolina North Carolina | 40107184 | Davie County | Mocksville | Public Works Public Works | S | 2,000,000 | \$ 23,120,000 \$ 23,120,000 | 11.6 |
| North Carolina | | 7244 Halifax Community College | Weldon | Public Works | S | 2,000,000 | | 9.5 |
| North Carolina | | 7269 City of Claremont | Claremont | Public Works | s | 2,000,000 | | 44.1 |
| North Carolina | 40107277 | Jackson County | Sylva | Public Works | S | 2,015,395 | \$ 1,250,000 | 0.6 |
| Ohio | 60106104 | Village of Delta | Delta | Public Works | \$ | 958,885 | | 84.7 |
| Oklahoma | 80105221 | City of Sapulpa | Sapulpa | Public Works | S | 1,500,000 | | 542.0 |
| Oklahoma | 80105267 | City of Sallisaw | Sallisaw | Public Works | \$ | 490,000 | | - |
| Oregon Oregon | 70107439 70107446 | City of Silverton | Silverton Klamath Falls | Public Works Public Works | S | 1,150,000 2,984,514 | | 1.7 |
| Oregon Pennsylvania | 70107446 | Oregon Institute of Technology The Enterprise Center Community Development Corporation | Klamath Falls Philadelphia | Public Works Public Works | \$ | 2,984,514 155,000 | | 232.0 |
| Rhode Island | 10114767 | University of Rhode Island, Department of Environmental Management | Providence | Public Works Public Works | S | 1,661,500 | | 0.7 |
| South Carolina | 40107250 | Piedmont Technical College, Inc. | Greenwood | Public Works | S | 1,500,000 | | 10.5 |
| South Carolina | 40107262 | City of Bishopville | Bishopville | Public Works | \$ | 880,000 | | 13.6 |
| South Dakota | 50105889 | City of Lake Norden | Lake Norden | Public Works | \$ | 969,000 | | 227.7 |
| South Dakota | 57905890 | North Sioux City Economic Development Corporation | North Sioux City | Economic Adjustment Assistance | \$ | 686,586 | \$ 12,800,000 | 18.6 |
| Tennessee | 4010721701 | City of Humboldt | Humboldt | Public Works | S | 1,372,000 | | |
| Tennessee | 40107260 | Franklin County | Winchester | Public Works | S | 2,000,000 | | 3.8 |
| Tennessee Texas | 40107294 80105226 | Town of Huntland City of Tulia | Huntland Tulia | Public Works Public Works | S | 500,000 1,200,000 | | 14.1 |
| Texas | 80105226 | City of San Angelo Development Corporation | San Angelo | Public Works Public Works | S | 1,250,000 | | 15.2 |
| Texas | 80105242 | EL Paso Water Utilities | El Paso | Public Works | S | 1,000,000 | | 13.2 |
| Texas | 80105252 | City of Corsicana | Corsicana | Public Works | \$ | 500,000 | | 14.0 |
| Texas | 80105260 | Brownsville Navagation District | Brownsville | Public Works | S | 1,800,000 | | 1.5 |
| Texas | 80105265 | Hidalgo Economic Development Corporation | Hidalgo | Public Works | S | 1,200,000 | \$ 20,000,000 | 16.1 |
| Texas | 87905222 | City of Mount Vernon | Mount Vernon | Economic Adjustment Assistance | S | 1,500,000 | | 1.5 |
| Utah | 50105892 | Mount Pleasant City Corporation | Mount Pleasant | Public Works | \$ | 249,200 | | 4.6 |
| Utah | 50105894 | Provo City Corporation | Provo | Public Works | S | 1,819,227 | | 19.2 |
| Vermont | 17914823 | Town of Fairfax | Fairfax | Economic Adjustment Assistance | \$ | 463,000 | | 6.5 |
| Virginia West Virginio | 10114788 | Commonwealth Center for Advanced Manufacturing | Disputanta | Public Works | S | 3,150,000 | | - 0.4 |
| West Virginia West Virginia | 10114775 10114796 | Business Development Corporation of the Northern Panhandle City of Weirton | Weirton Weirton | Public Works Public Works | S | 2,640,000 1,174,435 | | 0.4 4.1 |
| West Virginia West Virginia | 10114796 | City of Weston Greenbrier Valley Economic Development Corporation | Maxwelton | Economic Adjustment Assistance | S | 1,174,435 | | 4.3 1.2 |
| | 21227123 | | Lac du Flambeau | Public Works | | 3,000,000 | | 2.0 |
| Wisconsin | 60106112 | Lac du Flambeau Band of Lake Superior Chippewa Indians | | | S | | \$ 6,000,000 | |